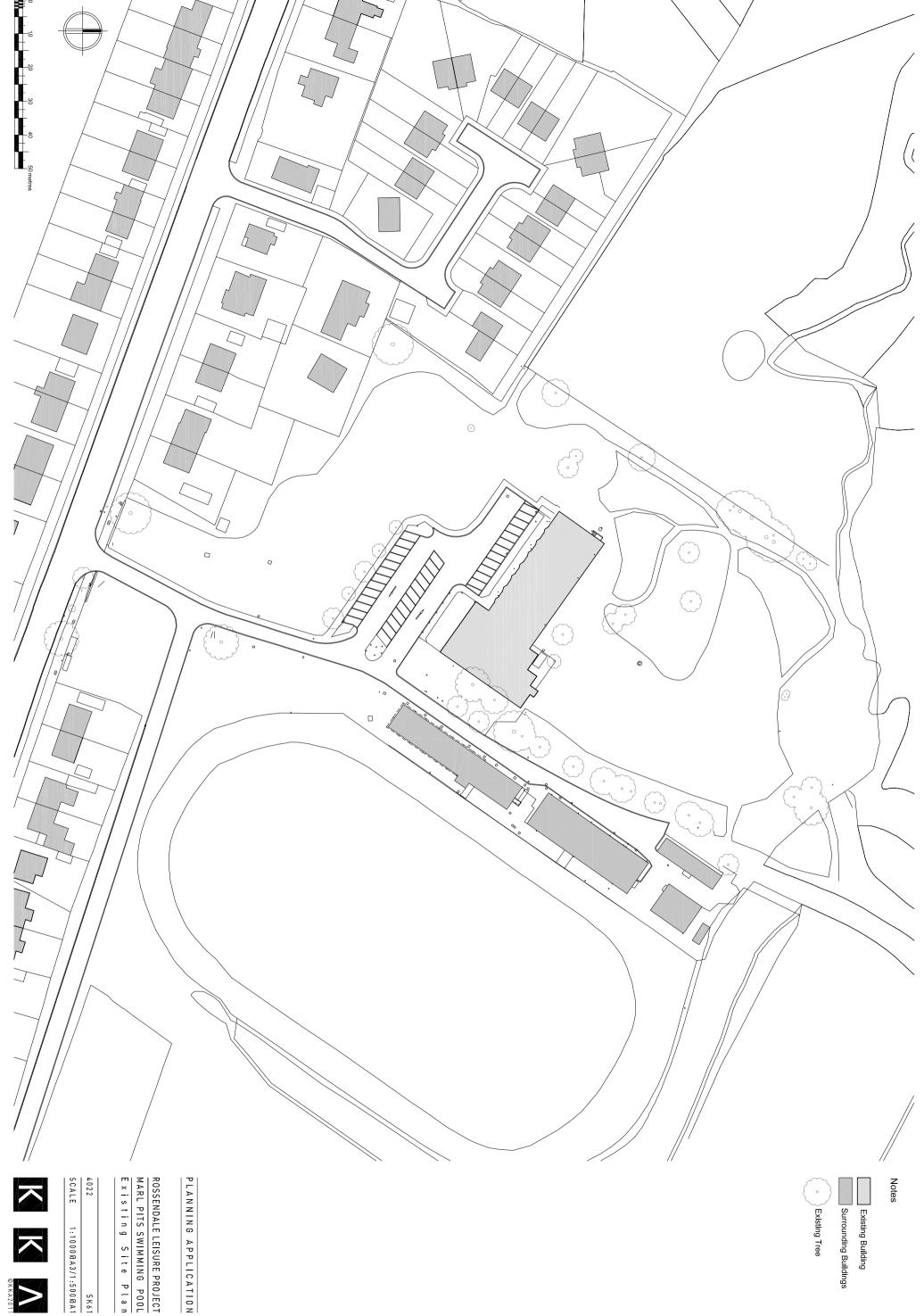






1:2000@A3/1:1000@A1 S K 6 0 Site Location Plan MARL PITS SWIMMING POOL ROSSENDALE LEISURE PROJECT

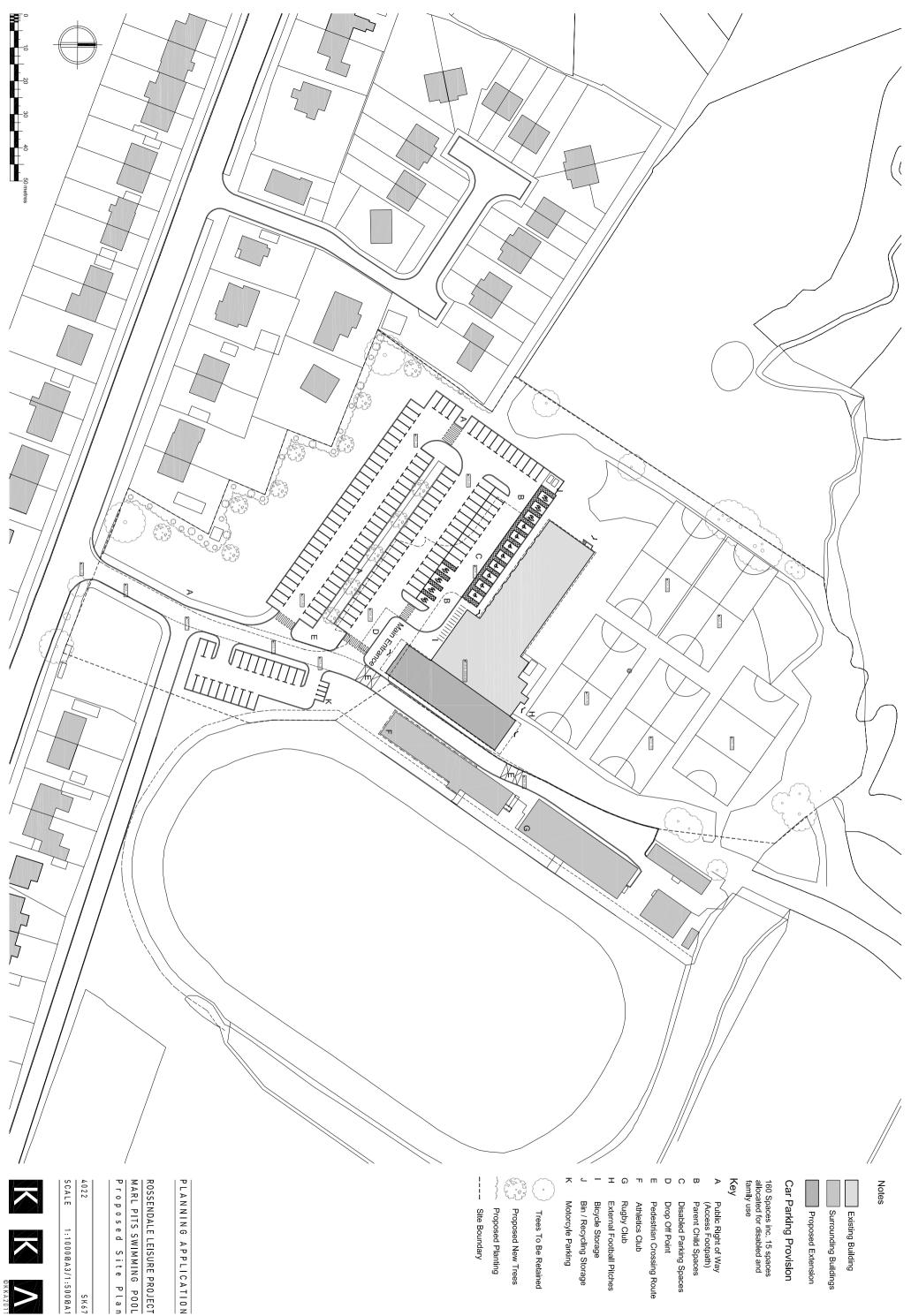









5 K 6 1 1:1000@A3/1:500@A1

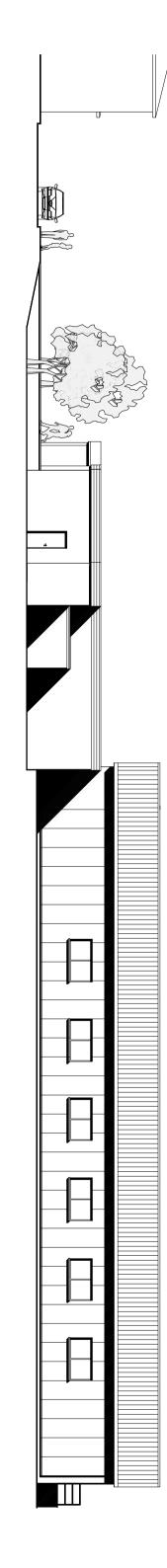




S K 6 7





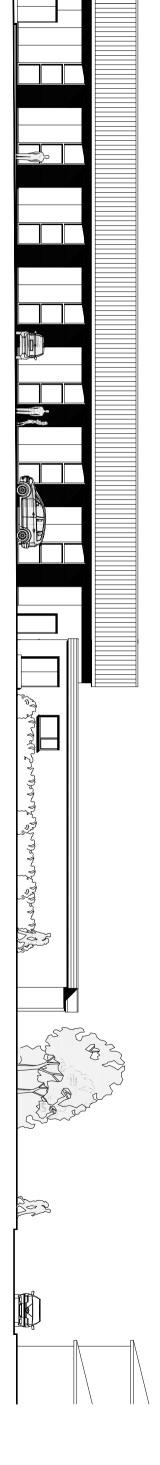














4022 SCALE

SK63 1:200@A3/1:100@A1

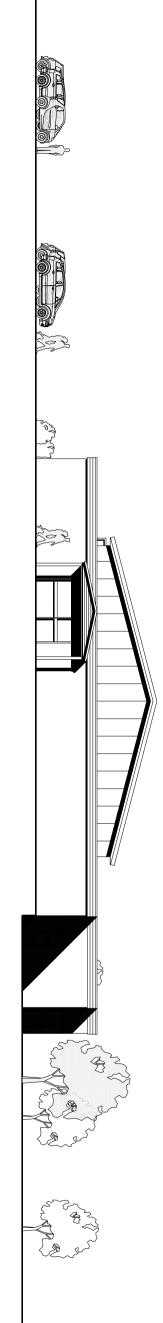


ROSSENDALE LEISURE PROJECT
MARL PITS SWIMMING POOL
Existing South Elevation














4022 SK66 SCALE 1:200@A3/1:100@A1

ROSSENDALE LEISURE PROJECT
MARL PITS SWIMMING POOL
Existing East Elevation

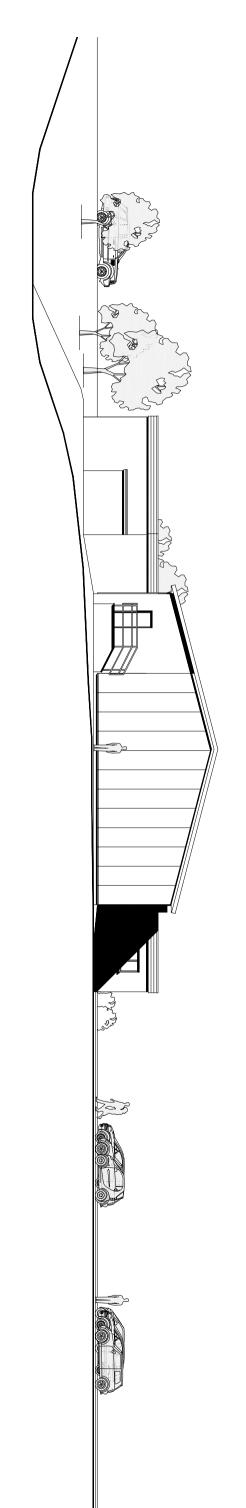







PLANNING APPLICATION

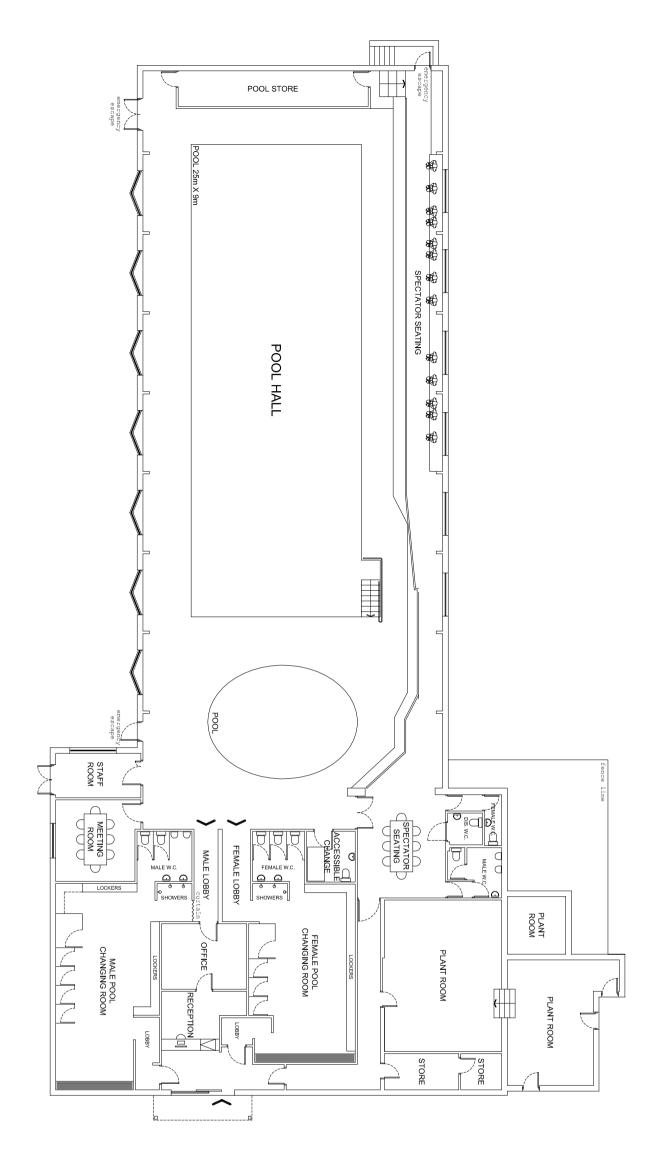
ROSSENDALE LEISURE PROJECT
MARL PITS SWIMMING POOL
Existing West Elevation 4022 SCALE SK64 1:200@A3/1:100@A1













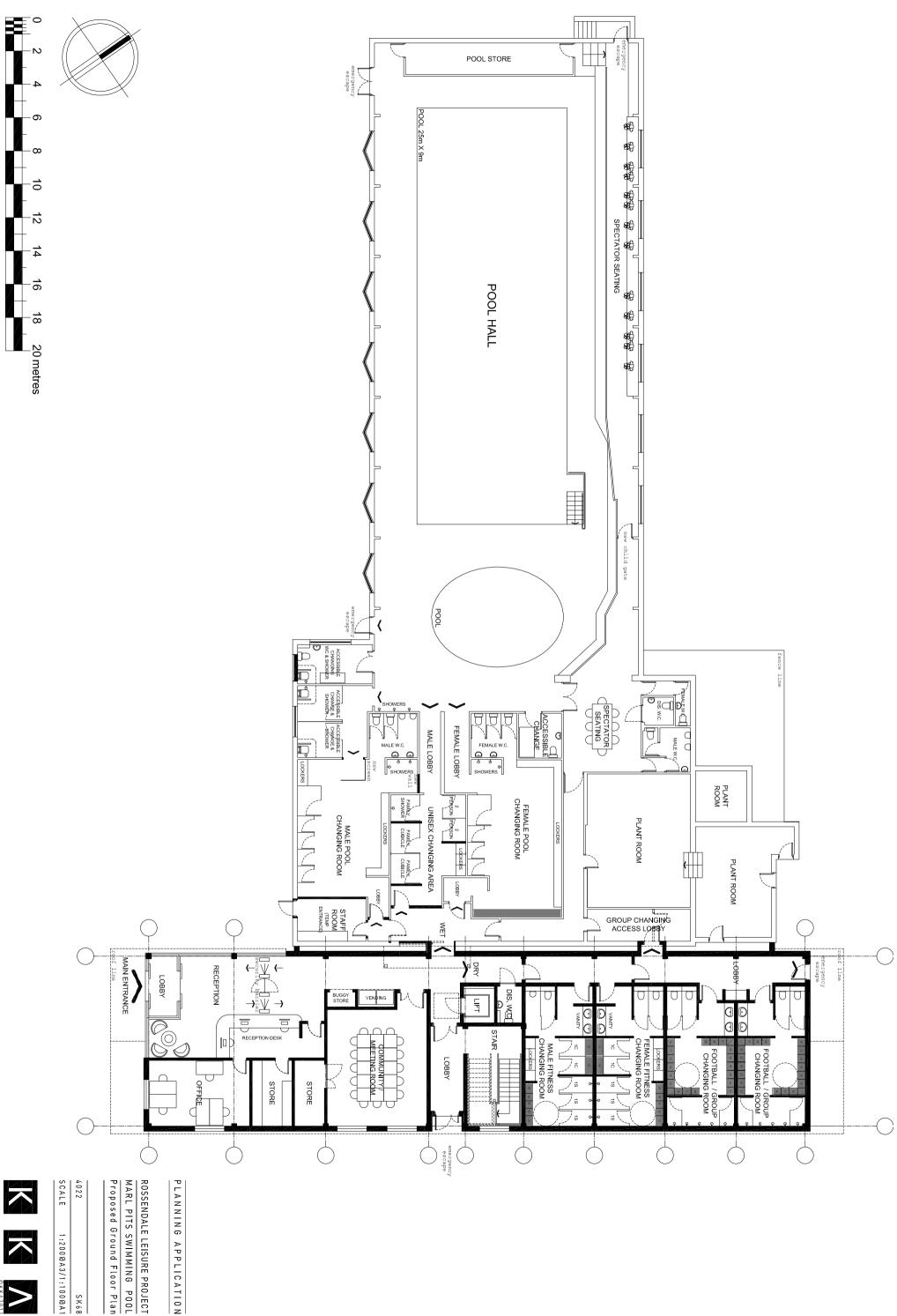
4022 SCALE

SK62 1:200@A3/1:100@A1





Existing Ground Fl	MARL PITS SWIMMING	ROSSENDALE LEISURE	
d Floor Plan	IMING POOL	URE PROJECT	

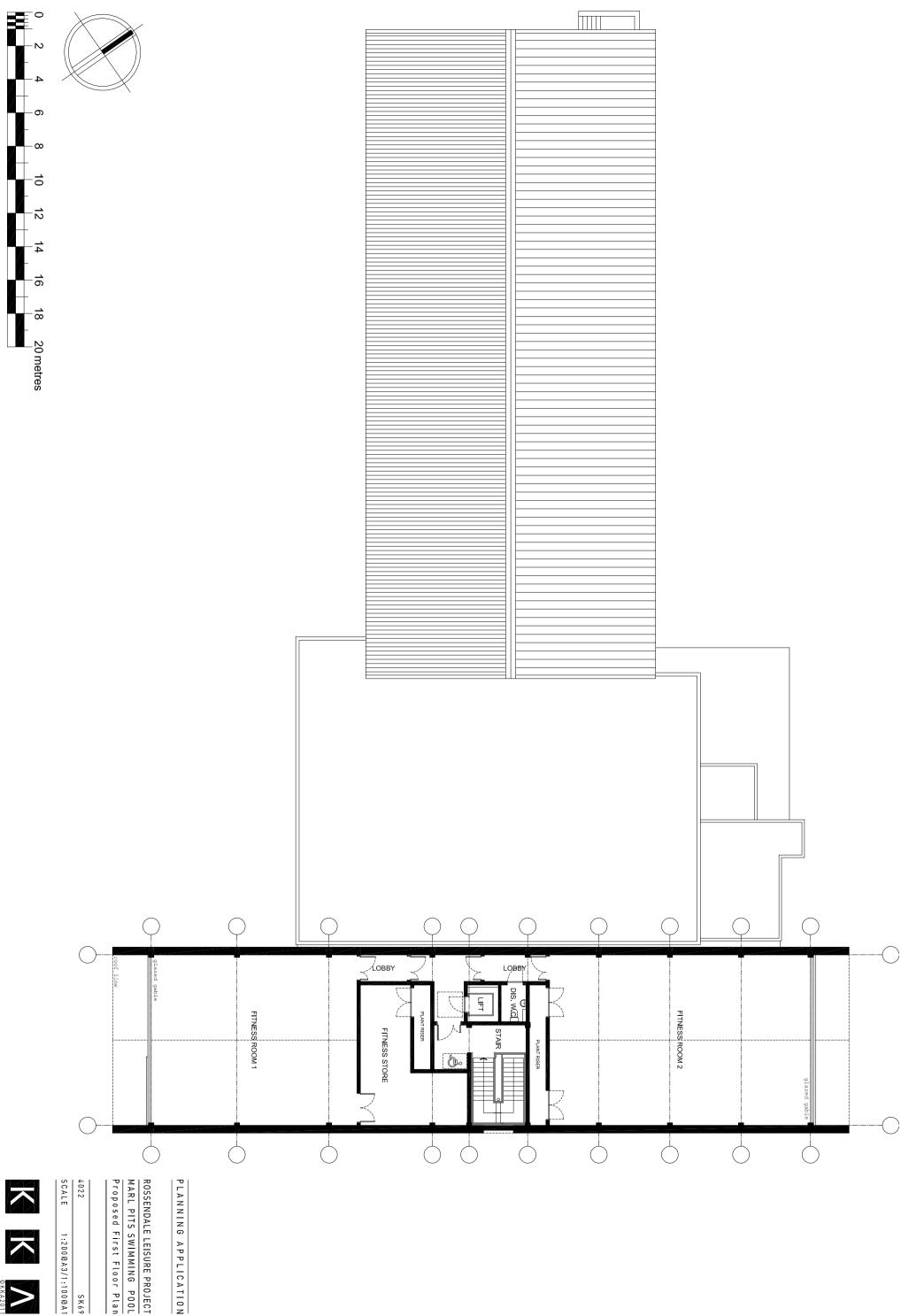






1:200@A3/1:100@A1

S K 68



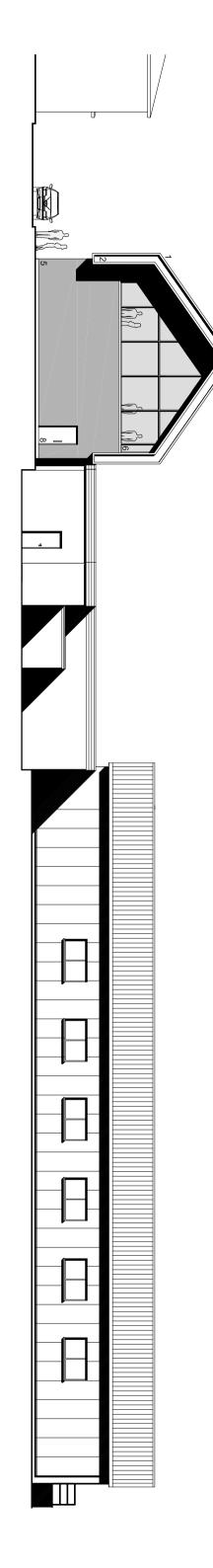







SK69 1:200@A3/1:100@A1

ROSSENDALE LEISURE PROJECT MARL PITS SWIMMING POOL Proposed First Floor Plan





987664321 K

ROOF -Insulated aluminium roof system, colour to be confirmed.

ROOF VERGE - PPC aluminium were with co-ordinating time set, colour to be confirmed.

EXTERNAL WALL - Insulated aluminium composite cladding panels laid vertically, colour to be confirmed.

EXTERNAL WALL - PPC obverse to plant areas, colour to be confirmed.

EXTERNAL WALL - Render with co-ordinating time etc, colour to be confirmed.

CURTAIN WALLING - PPC aluminium curtain walling, double glazzed units incorporating glazzed insulated look-a-like panels and co-ordinating trims etc, colour to be confirmed.

WINDOW. - PPC aluminium window with opening lights, glazzed units with co-ordinating trims etc., colour to be confirmed.

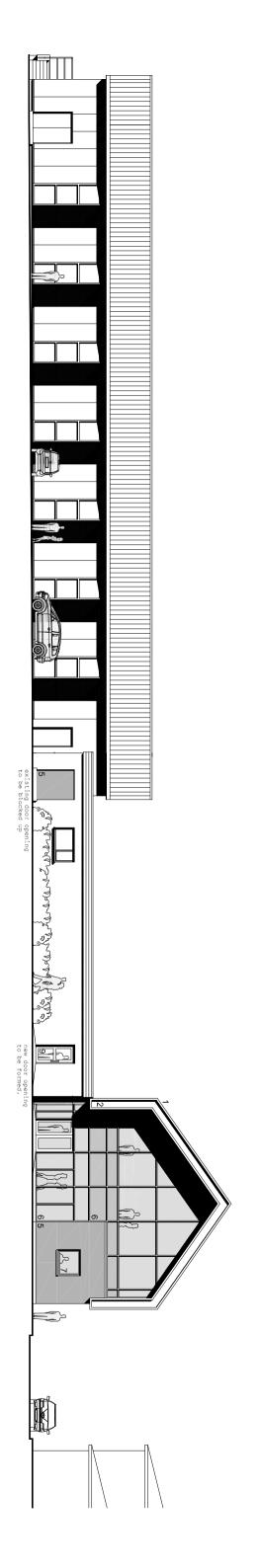
DOOR - PPC steel security doors, colour to be confirmed.

DOOR - PPC steel security doors, colour to be confirmed.



4022 SCALE

SK72 1:200@A3/1:100@A1 ROSSENDALE LEISURE PROJECT MARL PITS SWIMMING POOL Proposed North Elevation



987664321 X E Y

ROOF -Insulated aluminium roof system, colour to be confirmed.

ROOF VERGE - PPC aluminium verge with co-ordinating trims etc. colour to be confirmed.

EXTERNAL WALL - Insulated aluminium composite cladding panels laid vertically, colour to be confirmed.

EXTERNAL WALL - PPC obverse to plant areas, colour to be confirmed.

EXTERNAL WALL - Render with co-ordinating trims etc. colour to be confirmed.

CURTAIN WALLING - PPC aluminium curtain walling, double glazzed units incorporating glazzed insulated look-a-like panels and co-ordinating trims etc. colour to be confirmed.

WINDOW - PPC aluminium window with opening lights, glazzed units with co-ordinating trims etc., colour to be confirmed.

DOOR - PPC steel security doors, colour to be confirmed.

DOOR - PPC aluminium door with double glazzed units with co-ordinating trims etc.


PLANNING APPLICATION

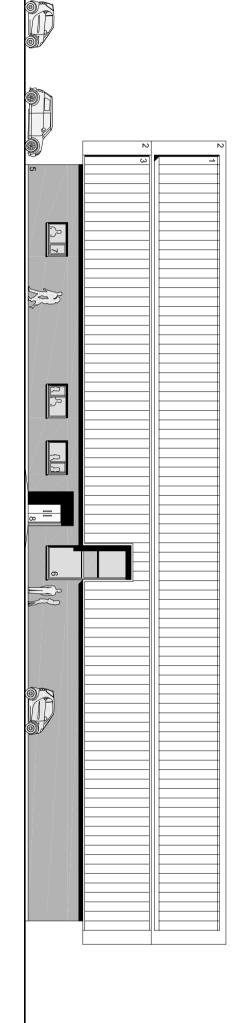
ROSSENDALE LEISURE PROJECT Proposed South Elevation MARL PITS SWIMMING POOL

4022 SCALE 1:200@A3/1:100@A1 S K 7 0









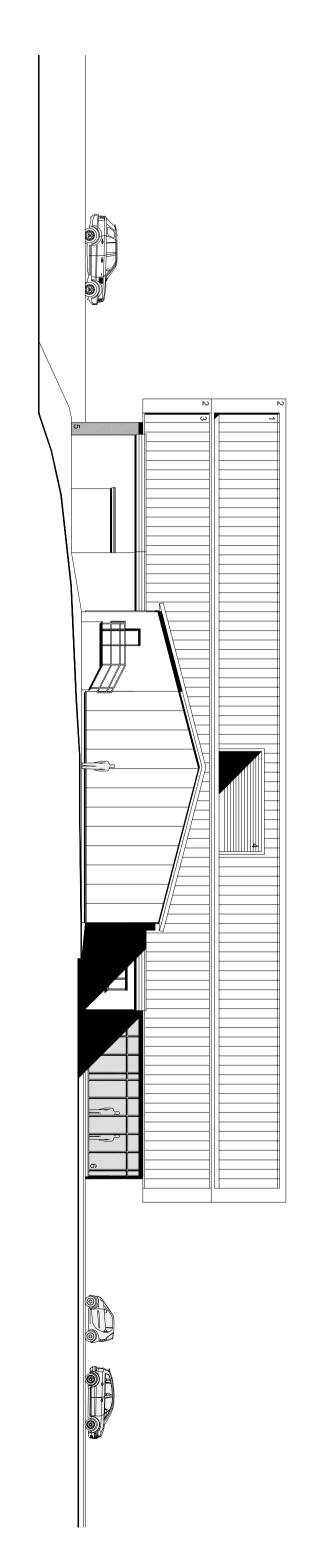
PLANNING APPLICATION


Proposed East Elevation MARL PITS SWIMMING POOL ROSSENDALE LEISURE PROJECT

4022 SCALE 5K73









ROOF -Insulated aluminium roof system, colour to be confirmed.

ROOF VERGE - PPC aluminium verge with co-ordinating trins etc, colour to be confirmed.

EXTERNAL WALL - Insulated aluminium composite cladding panels laid vertically, colour to be confirmed.

EXTERNAL WALL - PPC louvres to plant areas, colour to be confirmed.

EXTERNAL WALL - PPC aluminium with opening lights, double glazzed units incorporating glazzed insulated look-a-like panels and co-ordinating trins etc, colour to be confirmed.

CURTAIN WALLING - PPC aluminium window with opening lights, glazzed units with co-ordinating trins etc , colour to be confirmed.

BOOR - PPC steel security doors, colour to be confirmed.

DOOR - PPC aluminium door with double glazzed units with co-ordinating trins etc.

PLANNING APPLICATION

Proposed West Elevation MARL PITS SWIMMING POOL ROSSENDALE LEISURE PROJECT

4022 SCALE

SK71 1:200@A3/1:100@A1



