

## 2011/309

29 JUN 2011



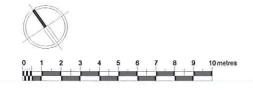
PLANNING APPLICATION

ROSSENDALE LEISURE PROJECT
MARL PITS SWIMMING POOL
Existing Ground Floor Plan

4022 M-SK165 SCALE 1:200@A3/1:100@A1

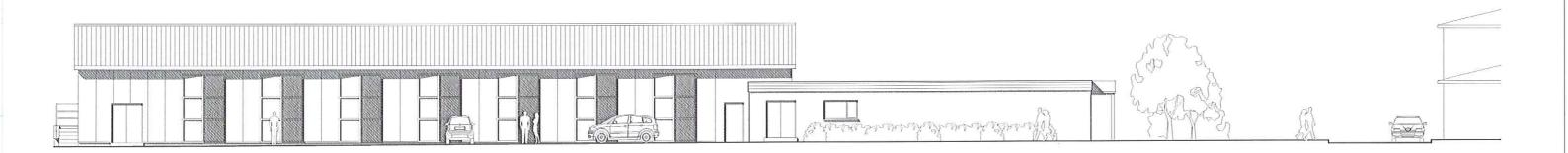






## 2011/309

2 9 JUN 2011





PLANNING APPLICATION

MARL PITS SWIMMING POOL
Existing South Elevation

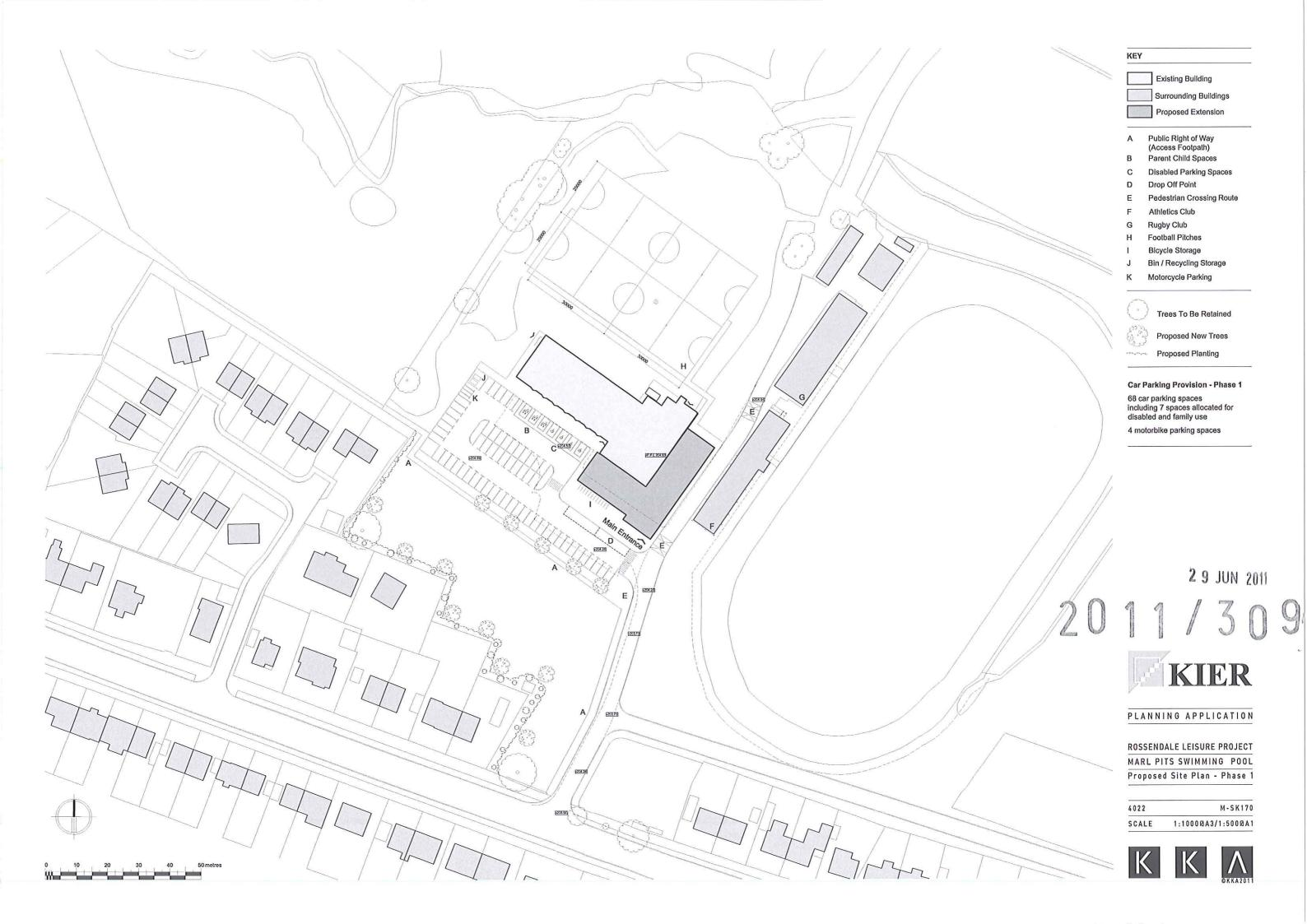
4022 M-SK166 SCALE 1:200@A3/1:100@A1

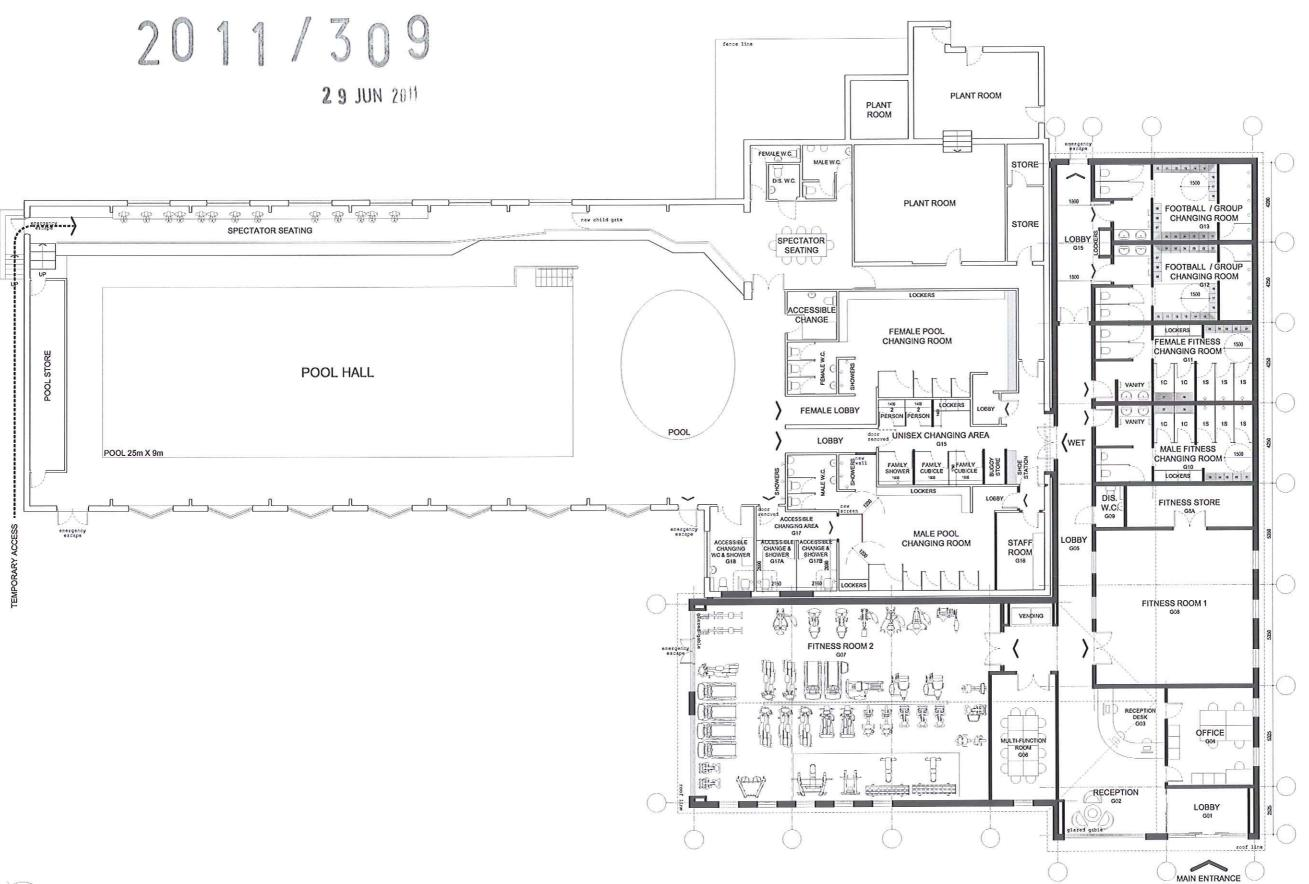














PLANNING APPLICATION

ROSSENDALE LEISURE PROJECT MARL PITS SWIMMING POOL Proposed Ground Floor Plan

4022 M-SK172 SCALE 1:2000A3/1:1000A1

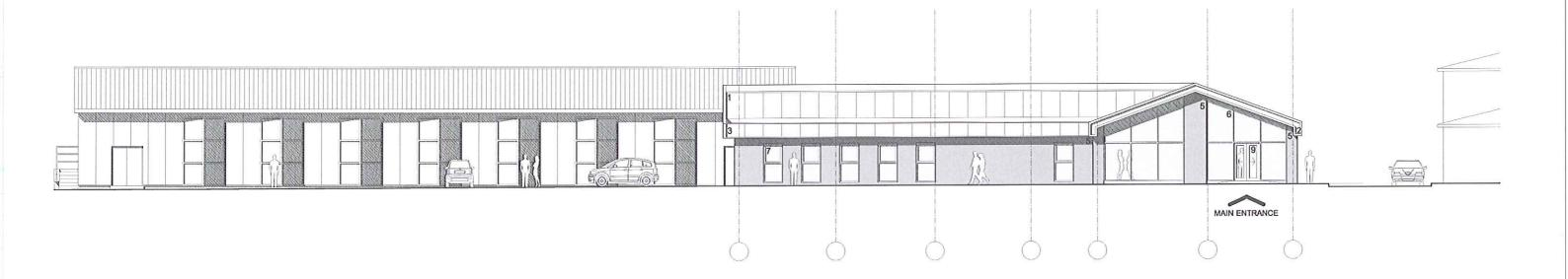






## 2011/309

2 9 JUN 2011



## KEY

- ROOF Composite roof panels with single pty roofing membrane, colour to be grey,
  ROOF VERGE Profiled fascia trim with single pty roofing membrane, colour to be grey.
  EXTERNAL WALL Composite roof panels with single pty roofing membrane, colour to be grey.
  EXTERNAL WALL PPC louvres, colour to be confirmed.
  EXTERNAL WALL Render on walls with co-ordinating trims etc, colour to be confirmed.
  CURTAIN WALLING PPC aluminium curtain walling, double glazed units incorporating glazed insulated look-a-tike panels and co-ordinating trims etc, colour to be confirmed.
  WINDOW PPC aluminium window with opening lights, glazed units with co-ordinating trims etc , colour to be confirmed.
  DOOR PPC aluminium door with double glazed units with co-ordinating trims etc.

NOTE: All materials to be equal or approved.



PLANNING APPLICATION

ROSSENDALE LEISURE PROJECT MARL PITS SWIMMING POOL Proposed South Elevation

M-SK173 4022 1:200@A3/1:100@A1







