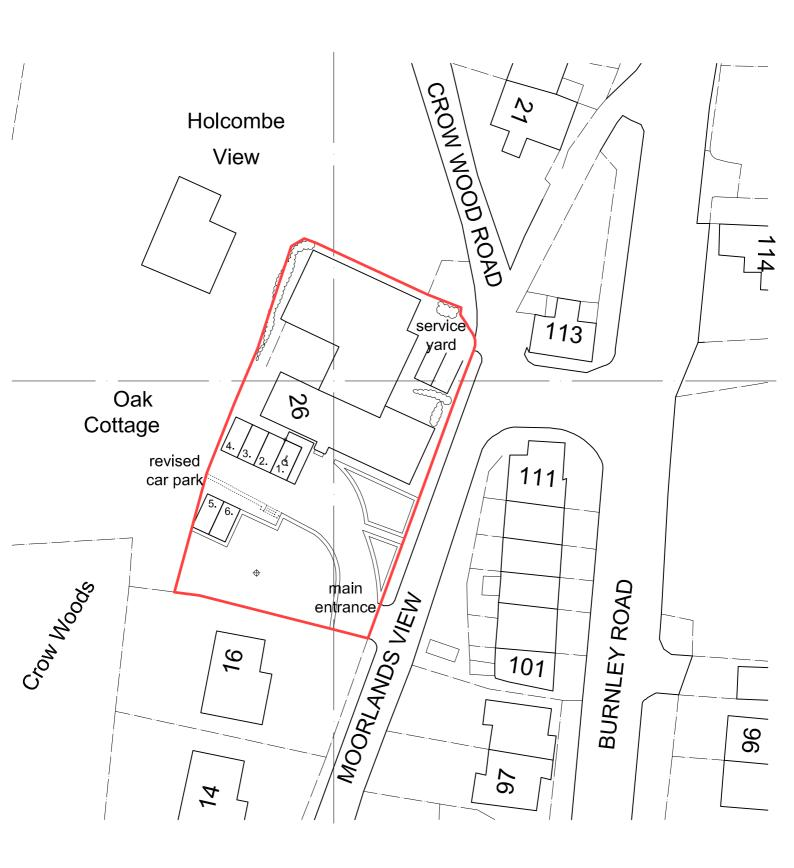


2011/316 X

#### JOHN HOLT ARCHITECTS LTD.

SITE LOCATION PLAN ASH COTTAGE, EDENFIELD, BLOOHY SCALE: 1:500 CLIENT: ASH COTTAGE RESIDENTIAL HOME

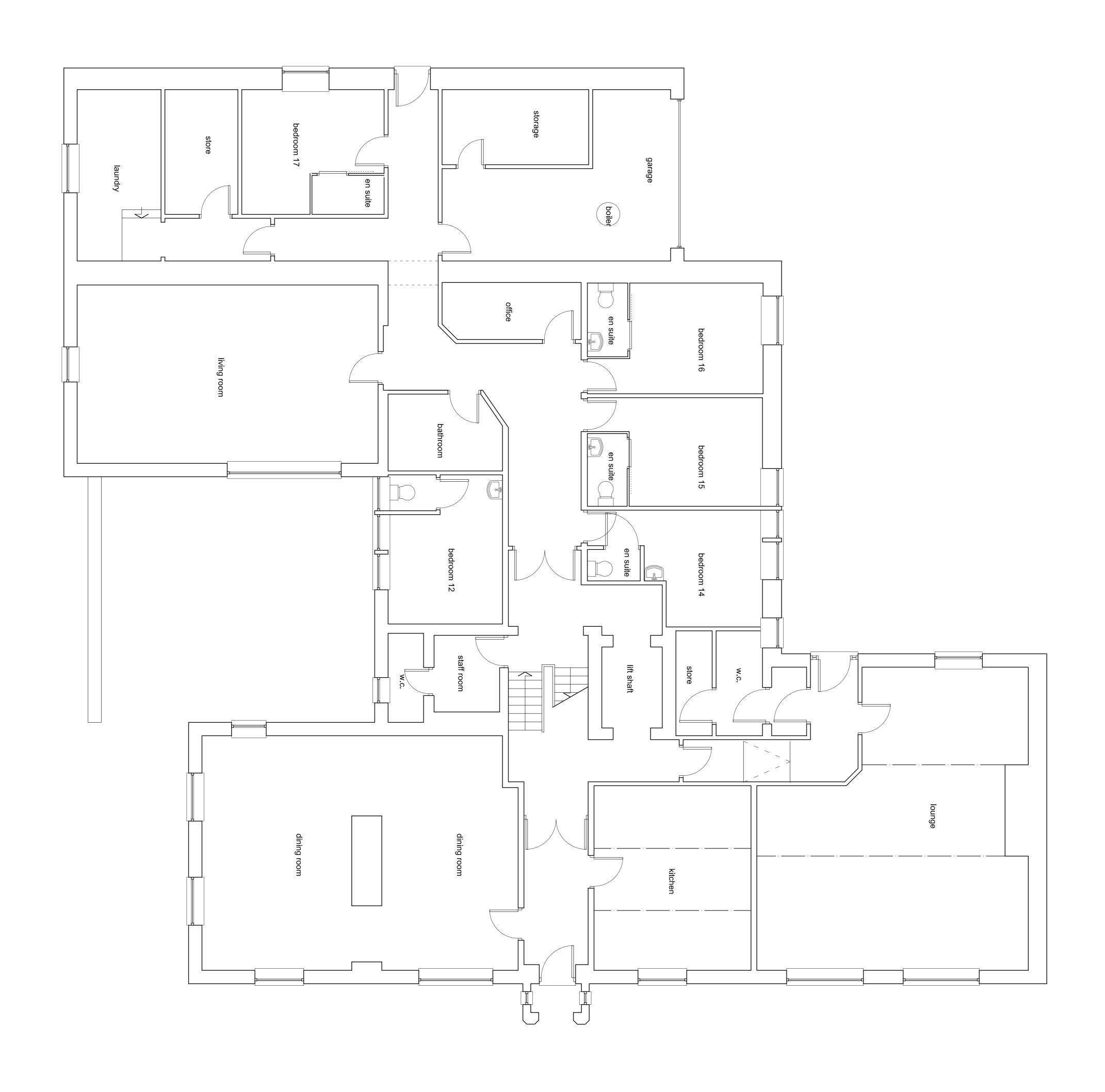
3 MANCHESTER ROAD BURY LANCASHIRE BL9 0DR TELEPHONE 0161 764 8314 FACSIMILE 0161 764 6995 E-MAIL mail@holtarchitects.co.uk





SITE LOCATION PLAN ASH COTTAGE, EDENFIELD, BL0 0HY SCALE: 1:500 CLIENT: ASH COTTAGE RESIDENTIAL HOME

<sup>3</sup> MANCHESTER ROAD BURY LANCASHIRE BL9 0DR TELEPHONE 0161 764 8314 FACSIMILE 0161 764 6995 E-MAIL mail@holtarchitects.co.uk



3 MANCHESTER ROAD BURY LANCASHIRE BL9 0DR TELEPHONE 0161 764 8314 FACSIMILE 0161 764 6995 E-MAIL mail@holtarchitects.co.uk
DO NOT SCALE DRAWING

Project
COTTAGE, EDENFIELD

EXISTING GROUND FLOOR LAYOUT

Client
ASH COTTAGE RESIDENTIAL HOME

Dwn. By
CMc

Scale
Drg. No.
11/204.01

Date

MARCH 2011

MARCH 2011

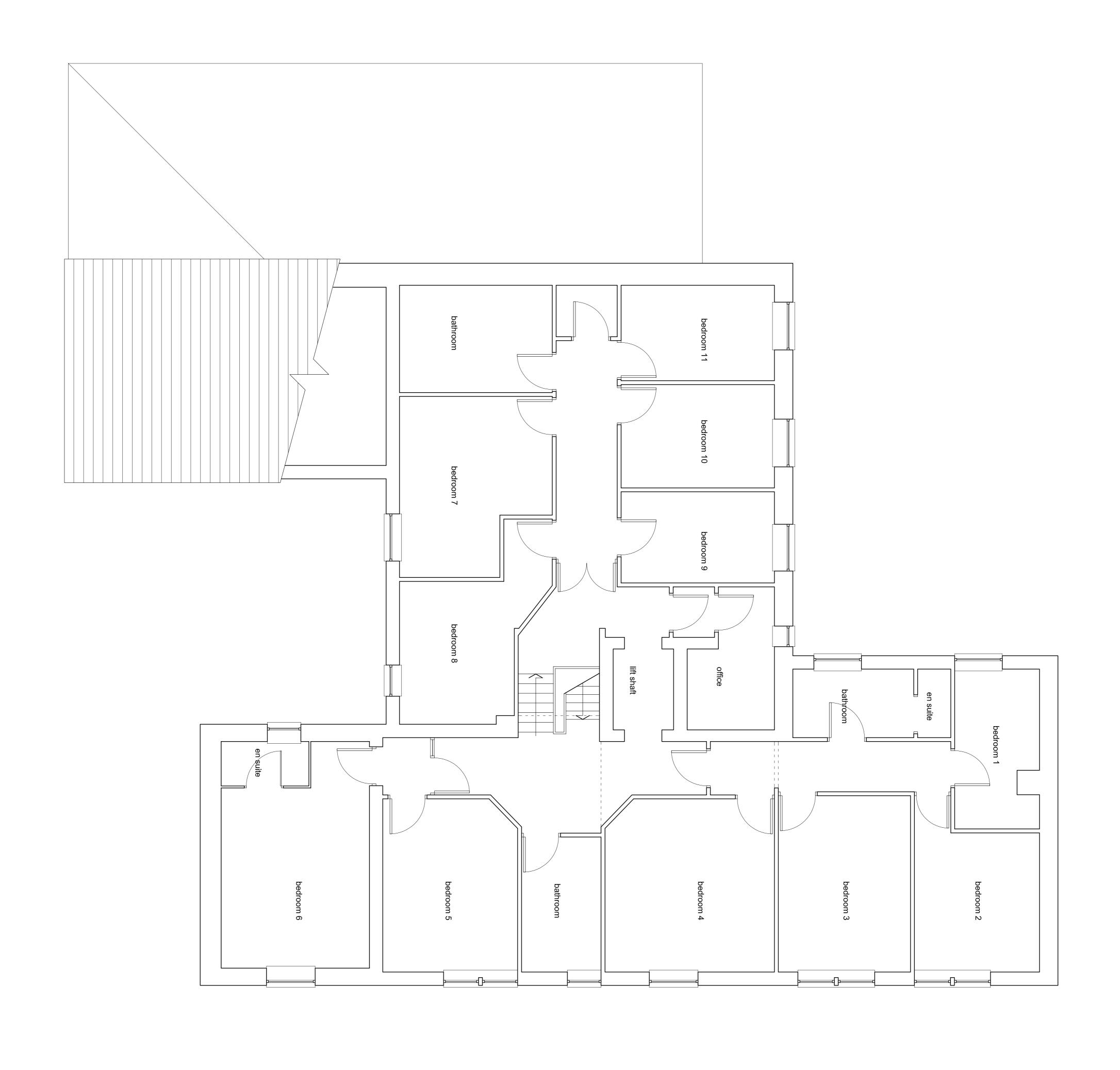
All works to be carried out in accordance with current statutory Health and Safety Regulations.

 This drawing is to be read in conjunction with all relevant consultants' and / or specialists' drawings / documents and any discrepancies or variations are to be notified to the architect before affected work commences.

 AMENDMENTS

DATE

NOTES
This drawing is copyright. No unauthorised copying of drawing without the express permission of the architect.
Do not scale from prints. Use figure dimensions only.
Contractors to check all dimensions on site prior to commencement of works.
All works to be carried out in accordance with current statutory Health and Safety Regulations.
This drawing is to be read in conjunction with all relevant



3 MANCHESTER ROAD BURY LANCASHIRE BL9 0DR TELEPHONE 0161 764 8314 FACSIMILE 0161 764 6995 E-MAIL mail@holtarchitects.co.uk
DO NOT SCALE DRAWING

Project
Drawing
Client
Dwn. By
Scale PROPOSED ALTERATION & EXTENSION: ASH COTTAGE, EDENFIELD

EXISTING FIRST FLOOR LAYOUT

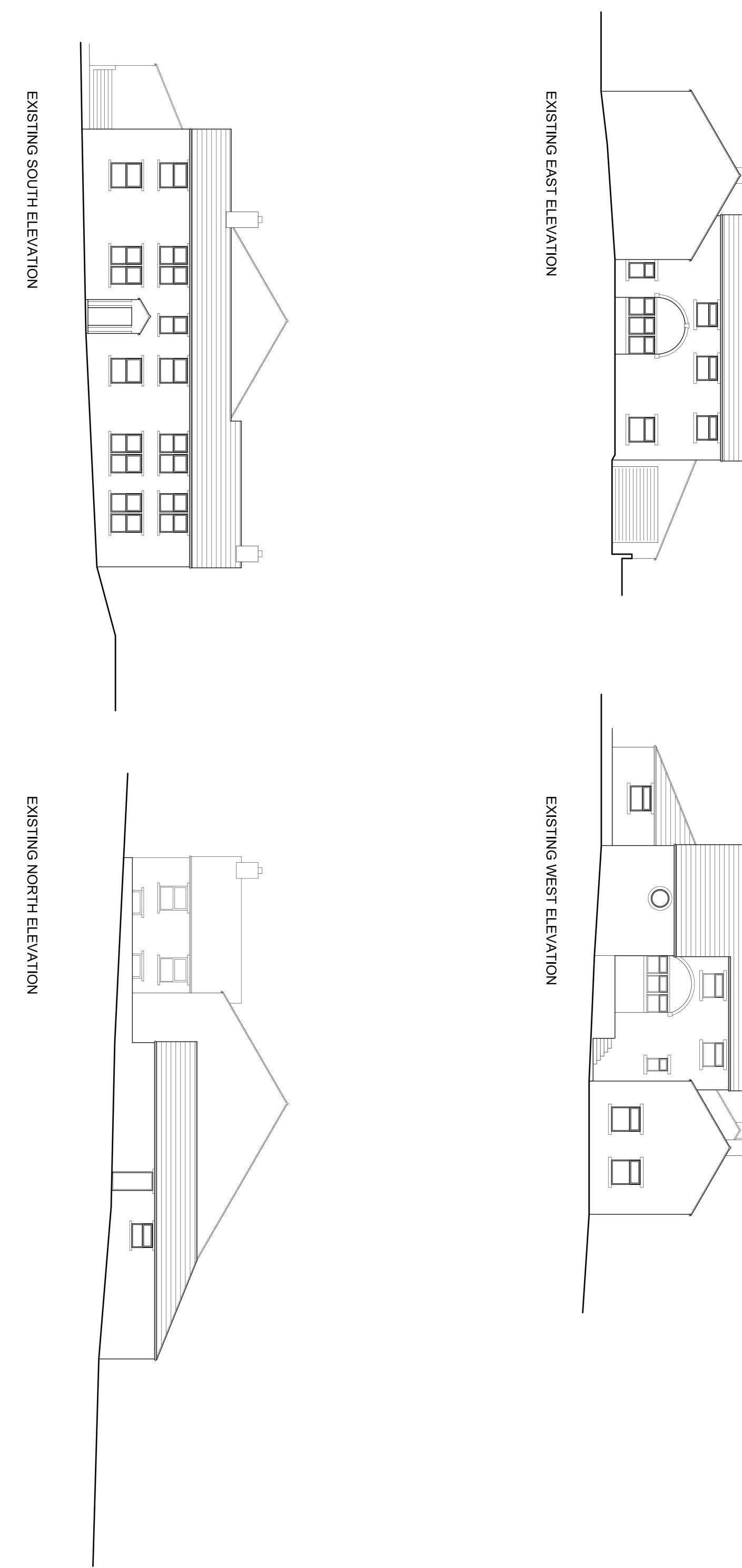
ASH COTTAGE RESIDENTIAL HOME

CMc

1:50 11/204.02

NOTES
 This drawing is copyright. No unauthorised copying of drawing without the express permission of the architect.
 Do not scale from prints. Use figure dimensions only.
 Contractors to check all dimensions on site prior to commencement of works.
 All works to be carried out in accordance with current statutory Health and Safety Regulations.
 This drawing is to be read in conjunction with all relevant consultants' and / or specialists' drawings / documents and any discrepancies or variations are to be notified to the architect before affected work commences.

REV. AMENDMENTS



3 MANCHESTER ROAD BURY LANCASHIRE BL9 0DR TELEPHONE 0161 764 8314 FACSIMILE 0161 764 6995 E-MAIL mail@holtarchitects.co.uk
DO NOT SCALE DRAWING

PROPOSED ALTERATIONS & EXTENSION: ASH COTTAGE, EDENFIELD

EXISTING ELEVATIONS

ASH COTTAGE RESIDENTIAL HOME

CMc 1:100

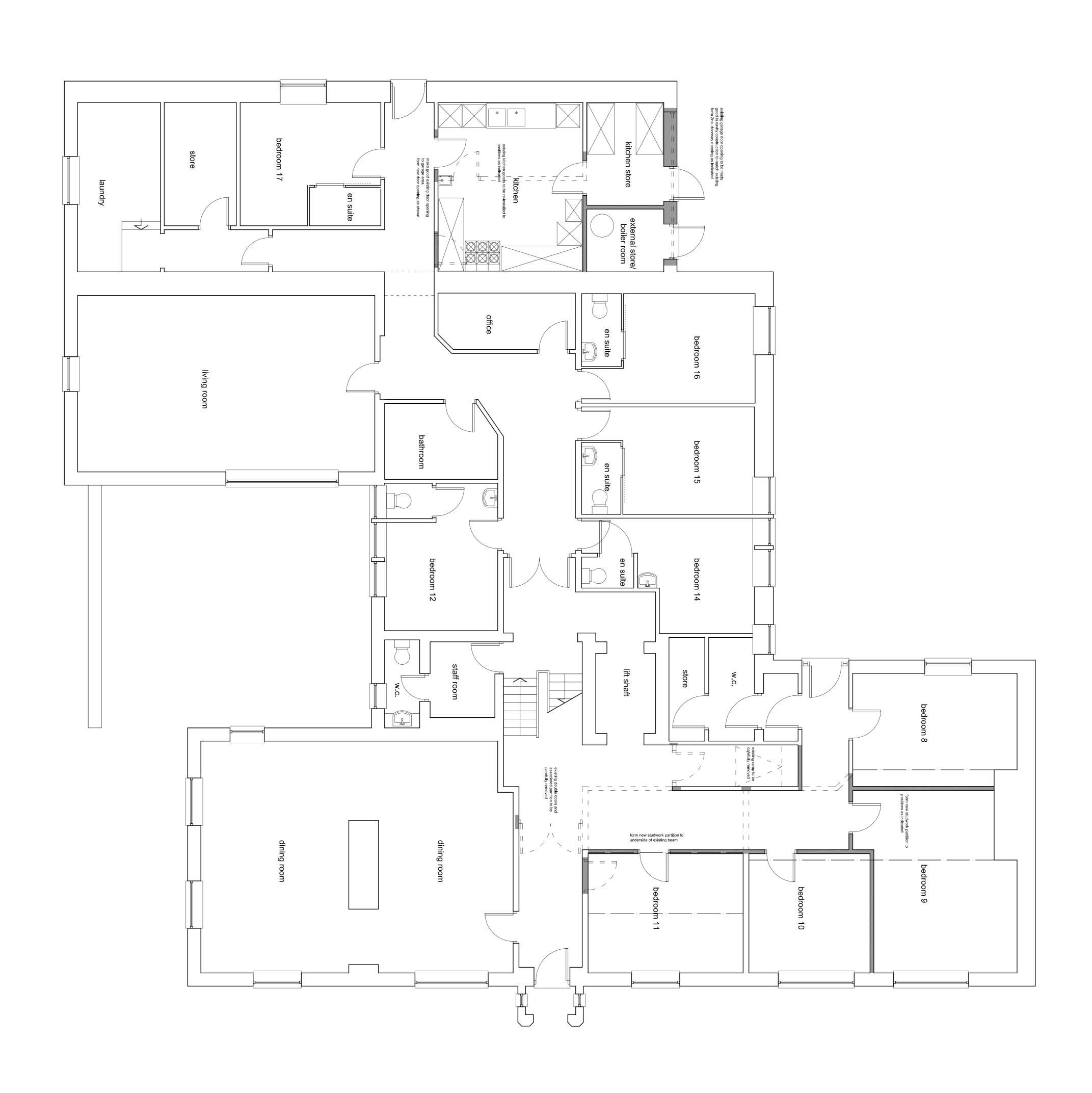
Project
Drawing
Client
Dwn. By
Scale

11/204.05

All works to be carried out in accordance with current statutory Health and Safety Regulations.

This drawing is to be read in conjunction with all relevant consultants' and / or specialists' drawings / documents and any discrepancies or variations are to be notified to the architect before affected work commences.

DATE



3 MANCHESTER ROAD BURY LANCASHIRE BL9 0DR TELEPHONE 0161 764 8314 FACSIMILE 0161 764 6995 E-MAIL mail@holtarchitects.co.uk
DO NOT SCALE DRAWING

Project
Drawing
Client
Dwn. By
Scale PROPOSED ALTERATION & EXTENSION: ASH COTTAGE, EDENFIELD

PROPOSED GROUND FLOOR LAYOUT

ASH COTTAGE RESIDENTIAL HOME

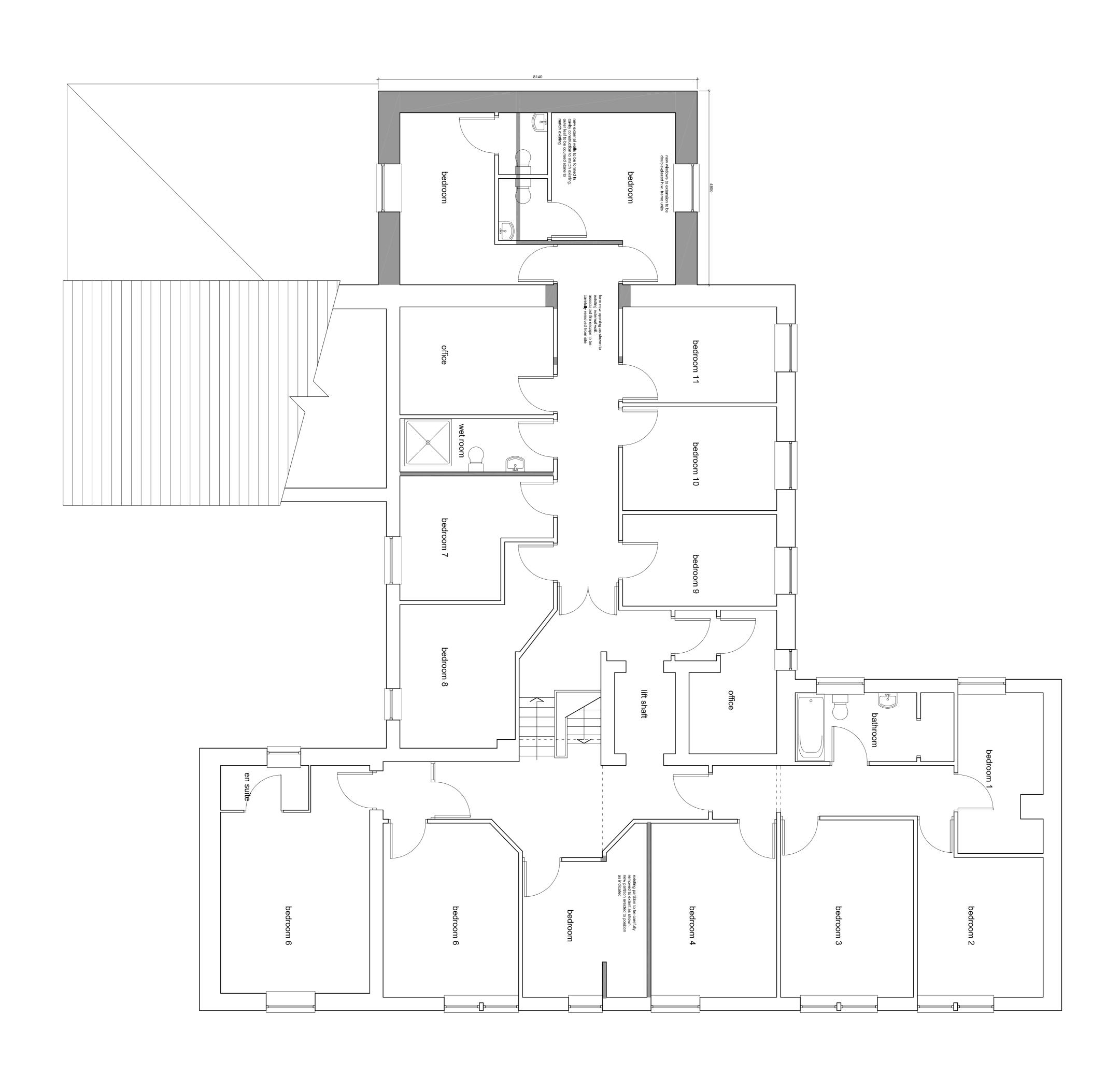
CMc

1:50 11/204 03

All works to be carried out in accordance with current statutory Health and Safety Regulations.

This drawing is to be read in conjunction with all relevant consultants' and / or specialists' drawings / documents and any discrepancies or variations are to be notified to the architect before affected work commences.

DATE



3 MANCHESTER ROAD BURY LANCASHIRE BL9 0DR TELEPHONE 0161 764 8314 FACSIMILE 0161 764 6995 E-MAIL mail@holtarchitects.co.uk
DO NOT SCALE DRAWING

Project
Drawing
Client
Dwn. By
Scale PROPOSED ALTERATION & EXTENSION: ASH COTTAGE, EDENFIELD

PROPOSED FIRST FLOOR LAYOUT

ASH COTTAGE RESIDENTIAL HOME

CMc

1:50 11/204 04

Do not scar.
 Contractors to check all dimensions commencement of works.
 All works to be carried out in accordance with current statutory Health and Safety Regulations.
 This drawing is to be read in conjunction with all relevant consultants' and / or specialists' drawings / documents and any discrepancies or variations are to be notified to the architect before affected work commences.
 REV. AMENDMENTS DATE



Project
Drawing
Client
Dwn. By
Scale

11/204.06

1:100

PROPOSED ALTERATIONS & EXTENSION: ASH COTTAGE, EDENFIELD
PROPOSED ELEVATIONS

ASH COTTAGE RESIDENTIAL HOME

CMc

3 MANCHESTER ROAD BURY LANCASHIRE BL9 0DR TELEPHONE 0161 764 8314 FACSIMILE 0161 764 6995 E-MAIL mail@holtarchitects.co.uk
DO NOT SCALE DRAWING