

THIS DRAWING AND CAD DATA THEREIN IS PROTECTED BY AND MUST NOT BE COPIED OR REPRODUCED

WITHOUT THE WRITTEN CONSENT OF DLG ARCHITECTS

NO DIMENSIONS ARE TO BE SCALED FROM THIS DRAWING.

101 _

ALL DIMENSIONS AND SIZES ARE TO BE CHECKED ON SITE AND ANY DISCREPANCIES REPORTED TO THE ARCHITECT



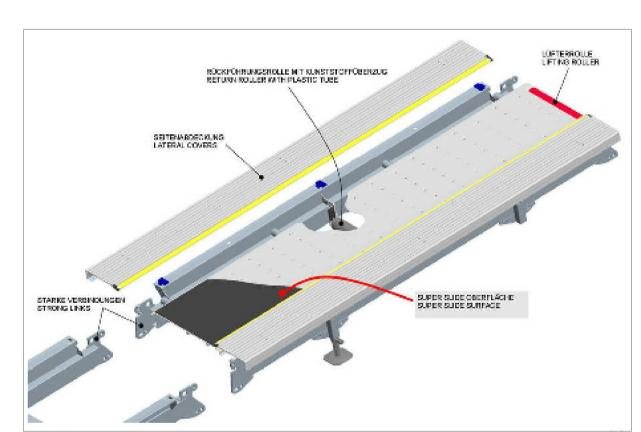




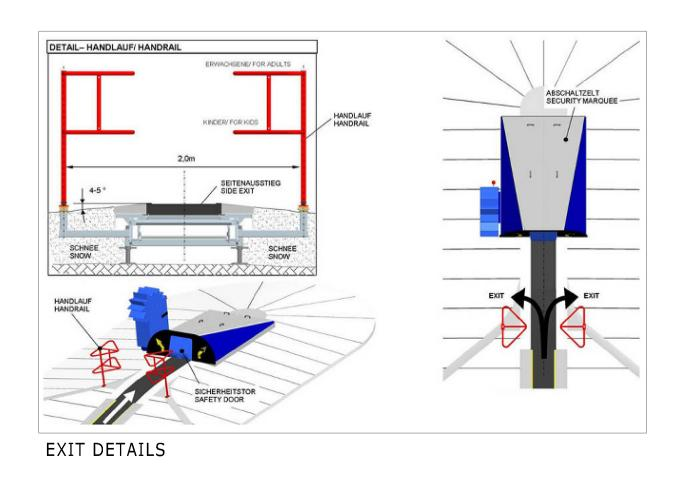
PROPOSED SKI TOW - SUNKID MOVING CARPET

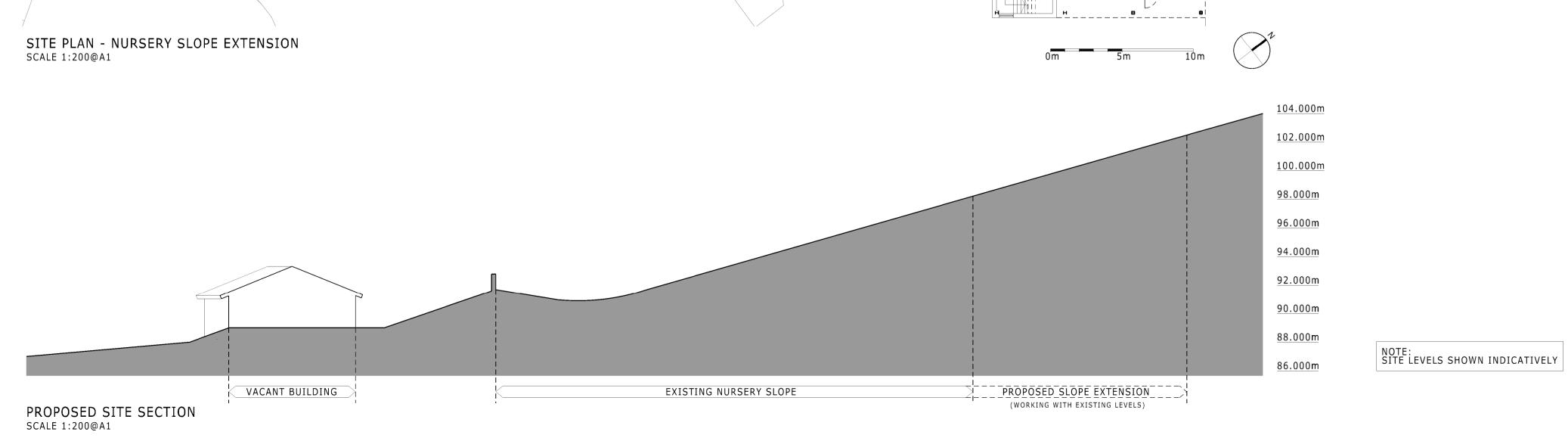


CONVEYOR BELT SYSTEM



EXPLODED VIEW





NURSERY SLOPE

THIS DRAWING AND CAD DATA THEREIN IS PROTECTED BY

COPYRIGHT

AND MUST NOT BE COPIED OR REPRODUCED

WITHOUT THE WRITTEN CONSENT OF

DLG ARCHITECTS

©

NO DIMENSIONS ARE TO BE SCALED FROM THIS DRAWING.

USE FIGURED DIMENSIONS ONLY.

ALL DIMENSIONS AND SIZES ARE TO BE CHECKED ON SITE

AND ANY DISCREPANCIES REPORTED TO THE ARCHITECT

PRIOR TO INITIATION OF ANY WORKS.

EXTENT OF EXISTING SLOPE

102.000m

100.000m

98.000m

96.000m

MAIN SLOPE

EXISTING CAFE

EXTENT OF PROPOSED EXTENSION

JOB NAME
SKI ROSSENDALE
RAWTENSTALL
LANCASHIRE

PROPOSED NURSERY SLOPE EXTENSION

INITIALS/ DATE

Status PLANNING

Date Sheet By Scale @ Size 25.07.14 BC 1:200@A1

Job Number Code Drawing Number Rev 3945 PL 203 _

DLG Architects LLP

One Brewery Wharf Waterloo Street Leeds LS10 1GX t +44(0)113 2471 222 f +44(0)113 2204 520

t +44(0)113 2471 222 f +44(0)113 2204 520 leeds@dlgarchitects.com dlgarchitects.com

