
This drawing is copyright and shall not be reproduced nor used for any other purpose without the written permission of the Architects. This drawing must be read in conjunction with all other related drawings and documentation. It is the contractors responsibility to ensure full compliance with the Building Regulations. Do not scale from this drawing, use figured dimensions only. It is the contractors responsibility to check and verify all dimensions on site. Any discrepancies to be reported immediately

reported immediately.

IF IN DOUBT ASK.

Materials not in conformity with relevant British or European Standards/Codes of practice or materials known to be deleterious to health & safety must not be used or specified on this project.



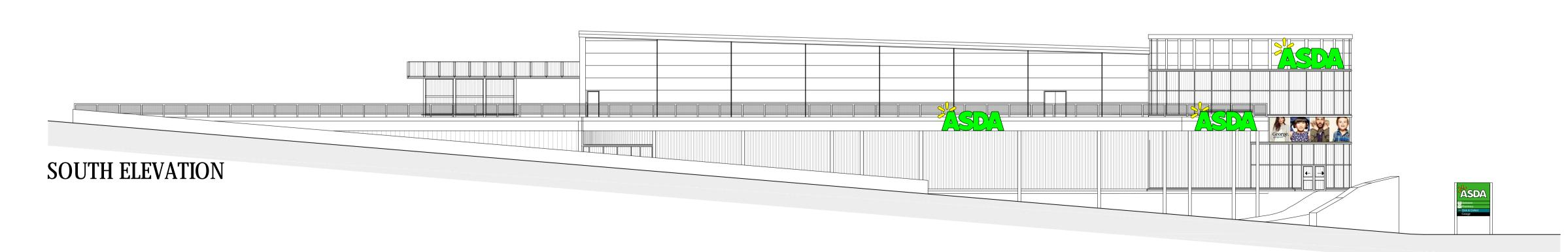
NORTH ELEVATION

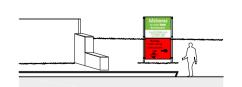


EAST ELEVATION



WEST ELEVATION





SOUTH EAST ELEVATION



SIGNAGE PLANNING APPLICATION ASDA RAWTENSTALL

PROPOSED ELEVATIONS

DRAWING STATUS PLANNING

SCALE 1:200 @ A1

DATE JULY 2016

WCCC architects

Chesterfield London Leeds Livingston 01246 260261 020 7404 6569 0113 3366018 08700 555915

email@wcec.co.uk www.wcec.co.uk 16-128 PL-03

0 2 4 1:200

George. Click & Collect

0m 1 2 3 4 5 6 7 8 9 10 1:100

© WCEC ARCHITECTS - DISCLAIMER:

XREF'S IN THIS DRAWING



PROPOSED SIGNAGE **APPLICATION** ASDA, RAWTENSTALL

SOUTH ELEVATION (SHEET 1 OF 2)

DRAWING STATUS

PLANNING				
DRAWN	D.B	CHECKED	S.J.S	
SCALE	1:100 @ A3			
DATE	JULY 2016			

WCEC architects

Sheepbridge, Chesterfield, S41 9QB t: 01246 260261, e: email@wcec.co.uk, www.wcec.co.uk

JOB NO.	DRAWING NUMBER	REV
16-128	PL-04-01	A

Into drawing is copyright and shall not be reproduced nor used to rany other purpose without the written permission of the Architect. Shid drawing must be read in conjunction with all other related drawings and documentation. It is the contractors responsibility to ensure full compliance with the Building Regulations Do not scale from this drawing, use figured dimensions only. It is the contractors responsibility to check and verify all dimensions on site. Any discrepancies to be reported immediately. Fix NOUSIT ASS.

Materials not in conformity with relevant British or European Standards/Codes practice or materials known to be deleterious to health & safety must not be us or specified on this project

XREF'S IN THIS DRAWING





PROJECT

PROPOSED SIGNAGE APPLICATION ASDA, RAWTENSTALL

TITLE

SOUTH ELEVATION (SHEET 2 OF 2)

DRAWING STATUS

PLANNING

DRAWN	D.B	CHECKED	S.J.S
SCALE	1:100 @ A3	3	
DATE	JULY 2016		

WCCC architects

Carrwood Court, Carrwood Road

Sheepbridge, Chesterfield, S41 9QB

t: 01246 260261, e: email@wcec.co.uk, www.wcec.co.uk

JOB NO.	DRAWING NUMBER	REV
16-128	PL-04-02	A
		•



0m 1 2 3 4 5 6 7 8 9 10 1:100

XREF'S IN THIS DRAWING

Plck up your Pharmacy prescriptions with your shop tests	Otter year shorping action and collect from here for FEED and a co			

|--|

PLANNING

PROPOSED SIGNAGE **APPLICATION** ASDA, RAWTENSTALL

WEST ELEVATION

DRAWING STATUS

PLANNING

DRAWN	D.B	CHECKED	S.J.S
SCALE	1:100 @ A3	3	
DATE	JULY 2016		

Sheepbridge, Chesterfield, S41 9QB t: 01246 260261, e: email@wcec.co.uk, www.wcec.co.uk

DRAWING NUMBER REV JOB NO.

Α

16-128 PL-04-03

0m 1 2 3 4 5 6 7 8 9 10 1:100

XREF'S IN THIS DRAWING



PROPOSED SIGNAGE **APPLICATION** ASDA, RAWTENSTALL

EAST ELEVATION (SHEET 1 OF 2)

DRAWING STATUS	
PLANNING	

DRAWN	D.B	CHECKED	S.J.S
SCALE	1:100 @ A3	3	
DATE	JULY 2016		

Sheepbridge, Chesterfield, S41 9QB

t: 01246 260261, e: email@wcec.co.uk, www.wcec.co.uk

JOB NO.	DRAWING NUMBER	REV	
16-128	PL-04-04	A	