

© Liberata Ltd - File Name: C:\Users\MillingN\Documents\A1729-LIB-B3-A1 (Four Block)\_MillingN.rvt

This drawing is copyright and owned by Liberata Ltd, and is for use on this site only unless contractually stated otherwise.

DO NOT SCALE this drawing (printed or electronic versions). Contractors must check all dimensions from site.

All other design team elements, where indicated, have been imported from the consultant's drawings and reference should be made to the individual consultant's drawings for exact setting out, size and type of component.

Discrepancies and / or ambiguities within this drawing, between it and information given elsewhere, must be reported immediately to the architect for clarification before

All works are to be carried out in accordance with the latest British Standards and Codes of Practice unless specifically directed otherwise in the specification.

Responsibility for the reproduction of this drawing in paper form, or if issued in electronic format, lies with the recipient to check that all information has been replicated in full and is correct when compared to the original paper or electronic image. Graphical representations of equipment on this drawing have been co-ordinated, but are approximations only. Please refer to the Specifications and / or Details for actual sizes and / or specific contractor construction information.

This original document is issued for the purpose indicated below and contains information of confidential nature. Further copies and circulation will be strictly in accordance with the confidentiality agreement under the contract. This original must be destroyed or returned to the contractor. SAFETY, HEALTH AND ENVIRONMENTAL INFORMATION

Refer to the relevant Construction (Design and Management) documentation where

It is assumed that all works on this drawing will be carried out by a competent contractor, working where appropriate to an approved method statement.

Ρ	2	Planning issue no revisions	13.06.18
Р	1	Updates as instructed by Barnfield and issued for contract	31.05.18
Р	0	Planning submission updates	16.05.18

Purpose of Issue

Barnfield Homes

Project
Proposed Residential
Development At Rockliffe Road

House Type B3 Proposed Perspectives

Scale @ A1 Checked NMNSJ

A1729

13.06.18

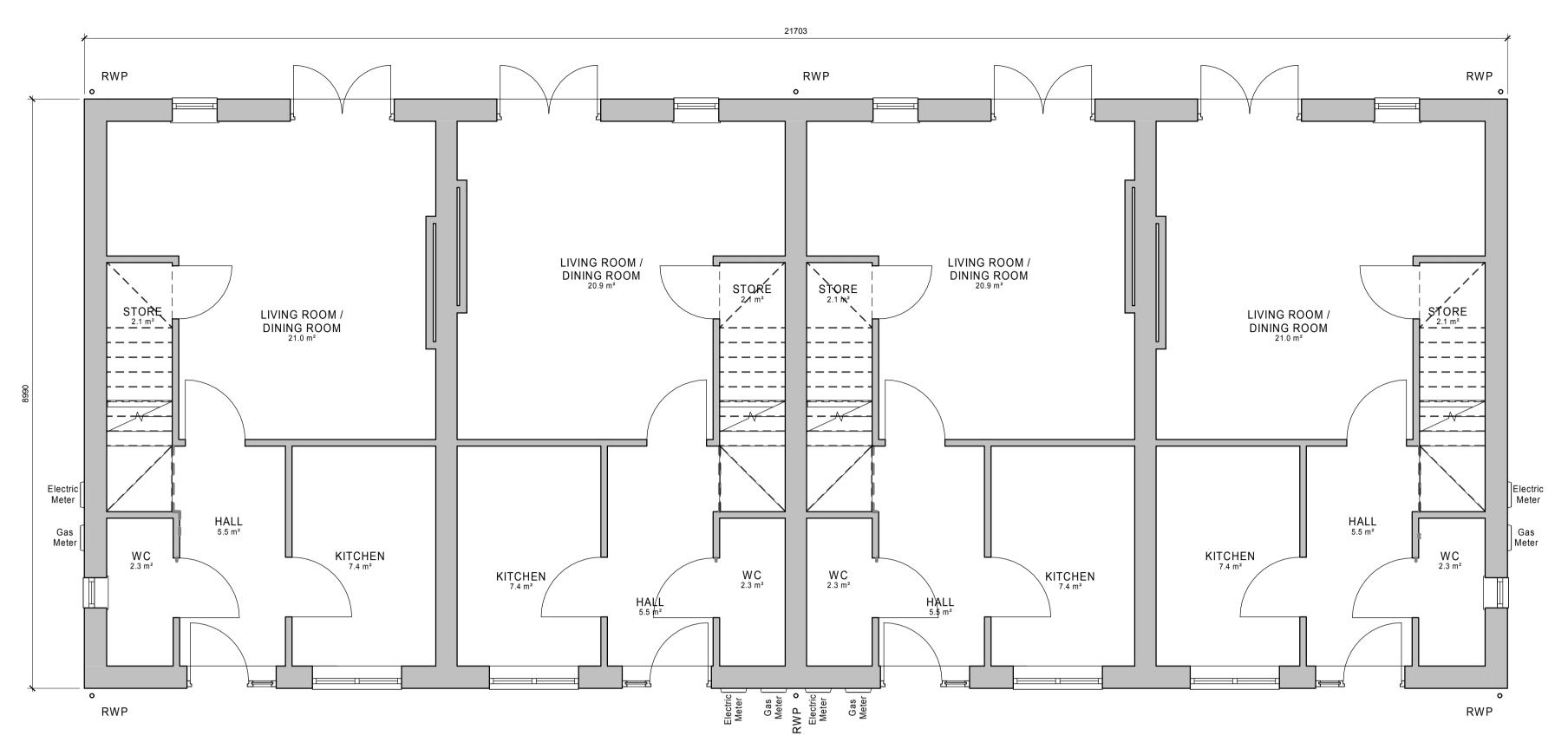
A1729-LIB-B3-A1 20-ZZ-LL-3D-002

Liberata

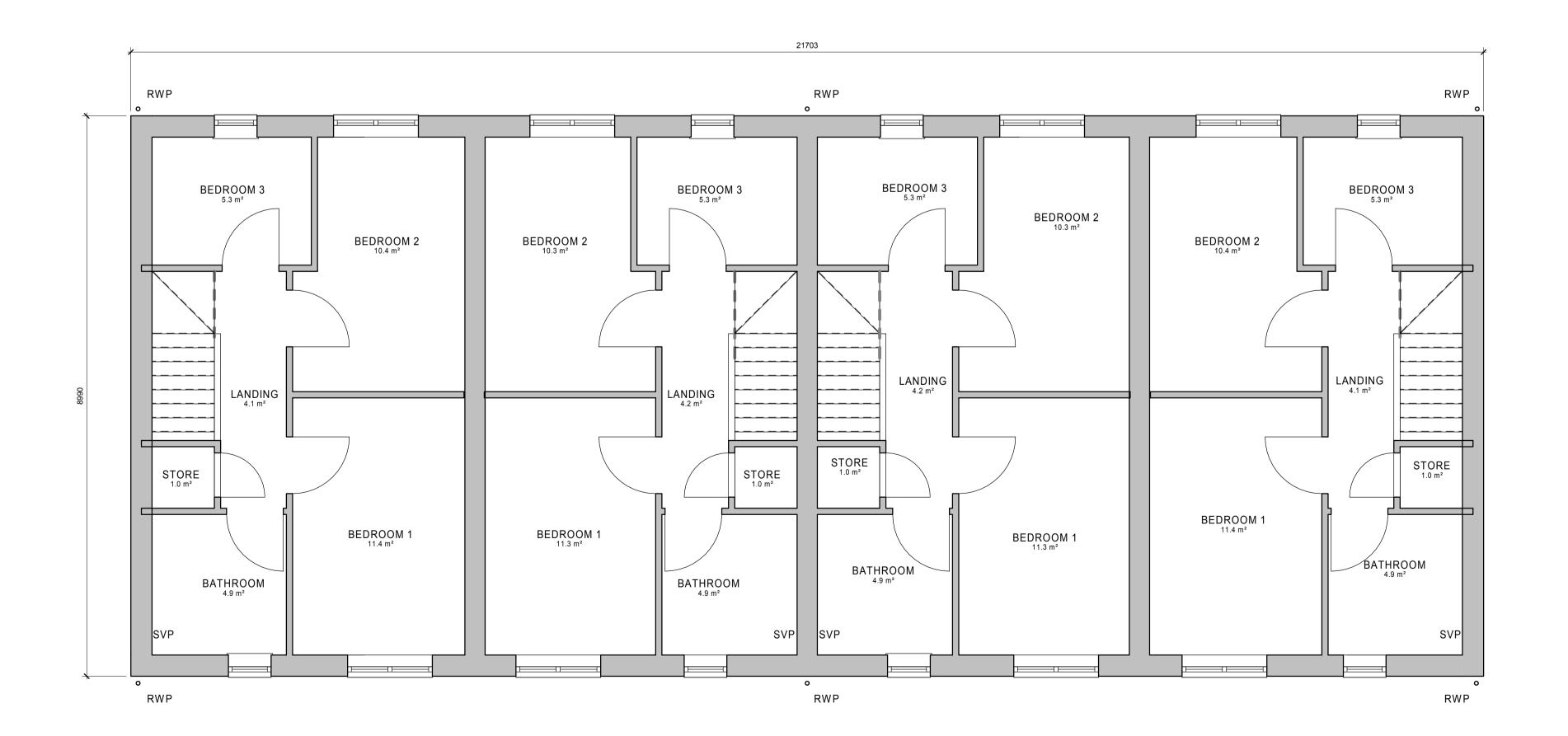
T +44 (0) 1282 878787 F +44 (0) 1282 878993

www.liberata.com Registered office: Liberata UK Limited, 1st Floor, 100 Wood Street, London EC2V 7AN (Registered in England and Wales - No 1238274).





Proposed Ground Floor GA Plan
1:50



Proposed First Floor GA Plan
1:50

This drawing is copyright and owned by Liberata Ltd, and is for use on this site only unless contractually stated otherwise.

DO NOT SCALE this drawing (printed or electronic versions). Contractors must check all dimensions from site.

All other design team elements, where indicated, have been imported from the consultant's drawings and reference should be made to the individual consultant's drawings for exact setting out, size and type of component.

Discrepancies and / or ambiguities within this drawing, between it and information given elsewhere, must be reported immediately to the architect for clarification before

All works are to be carried out in accordance with the latest British Standards and Codes of Practice unless specifically directed otherwise in the specification.

Responsibility for the reproduction of this drawing in paper form, or if issued in electronic format, lies with the recipient to check that all information has been replicated in full and is correct when compared to the original paper or electronic image. Graphical representations of equipment on this drawing have been co-ordinated, but are approximations only. Please refer to the Specifications and / or Details for actual sizes and / or specific contractor construction information.

This original document is issued for the purpose indicated below and contains information of confidential nature. Further copies and circulation will be strictly in accordance with the confidentiality agreement under the contract. This original must be destroyed or returned to the contractor.

SAFETY, HEALTH AND ENVIRONMENTAL INFORMATION
Refer to the relevant Construction (Design and Management) documentation where

It is assumed that all works on this drawing will be carried out by a competent contractor, working where appropriate to an approved method statement.

Р	2	Planning issue no revisions	13.06.18
Р	1	Issued for contract	31.05.18
Р	0	Planning submission updates	16.05.18

Date

Purpose of Issue

Planning

Barnfield Homes

Rev Description / By / Chk'd / App'd

Project

Proposed Residential
Development At Rockliffe Road
Bacup

Drawing

House Type B3 Proposed GA Plans

Scale @ A1	Drawn	Checked	Approved
1:50	NM	NM	NSJ
Project No.		Date	

Project No. Date 13.06.18

Drawing Identifier project origin building model class zone level type number revises A1729-LIB-B3-A1 20-ZZ-LL-P2-002



No. 1 Market Street, Nelson, BB97LJ T +44 (0) 1282 878787 F +44 (0) 1282 878993 www.liberata.com

Registered office: Liberata UK Limited, 1st Floor, 100 Wood Street, London EC2V 7AN

합 Users\MillingN\Documents\A1729-LIB-B3-A1 (Four Block)\_MillingN.rvt



© Liberata Ltd - File Name: \\lib-pbc-fps-01\data-architect\\PROJECT\2017\A17-29 Rockliffe Road\03 - Architect\\Drawings\Live Drawings\Live Drawings\Links\\House Types\A1729-LIB-B4-A1 (Four Block).rvt

This drawing is copyright and owned by Liberata Ltd, and is for use on this site only unless contractually stated otherwise.

DO NOT SCALE this drawing (printed or electronic versions). Contractors must check all dimensions from site.

All other design team elements, where indicated, have been imported from the consultant's drawings and reference should be made to the individual consultant's drawings for exact setting out, size and type of component.

Discrepancies and / or ambiguities within this drawing, between it and information given elsewhere, must be reported immediately to the architect for clarification before

All works are to be carried out in accordance with the latest British Standards and Codes of Practice unless specifically directed otherwise in the specification.

Responsibility for the reproduction of this drawing in paper form, or if issued in electronic format, lies with the recipient to check that all information has been replicated in full and is correct when compared to the original paper or electronic image. Graphical representations of equipment on this drawing have been co-ordinated, but are approximations only. Please refer to the Specifications and / or Details for actual sizes and / or specific contractor construction information.

This original document is issued for the purpose indicated below and contains information of confidential nature. Further copies and circulation will be strictly in accordance with the confidentiality agreement under the contract. This original must be destroyed or returned to the contractor.

SAFETY, HEALTH AND ENVIRONMENTAL INFORMATION Refer to the relevant Construction (Design and Management) documentation where

It is assumed that all works on this drawing will be carried out by a competent contractor, working where appropriate to an approved method statement.

13.06.18 Planning issue no revisions Updates as instructed by Barnfield and issued for contract 31.05.18 Planning submission updates to match House type B2 Rev Description / By / Chk'd / App'd Date

Project
Proposed Residential
Development At Rockliffe Road

House Type B4 Proposed Perspectives

Checked NMNSJ

13.06.18

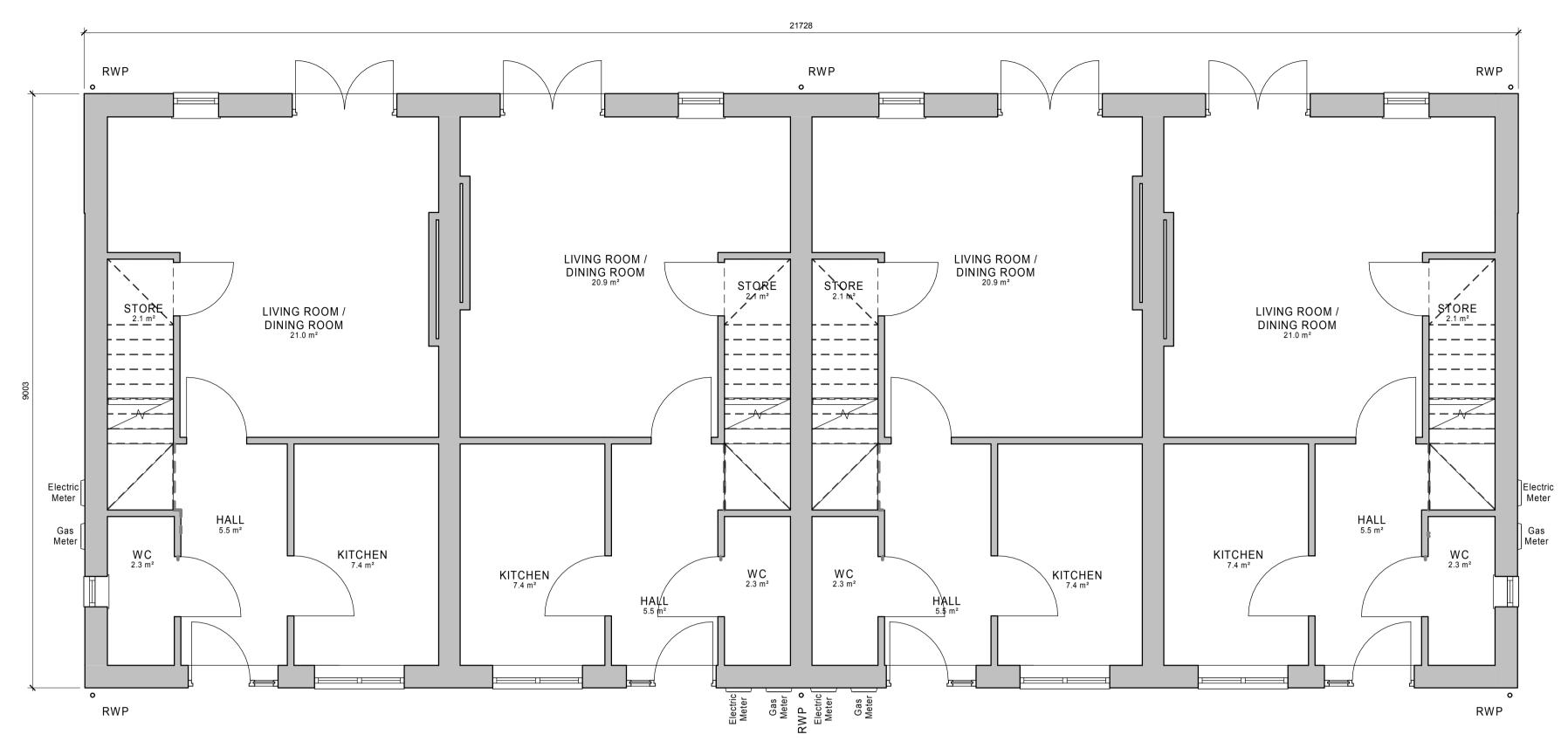
A1729-LIB-B4-A1 20-ZZ-LL-3D-001

Liberata

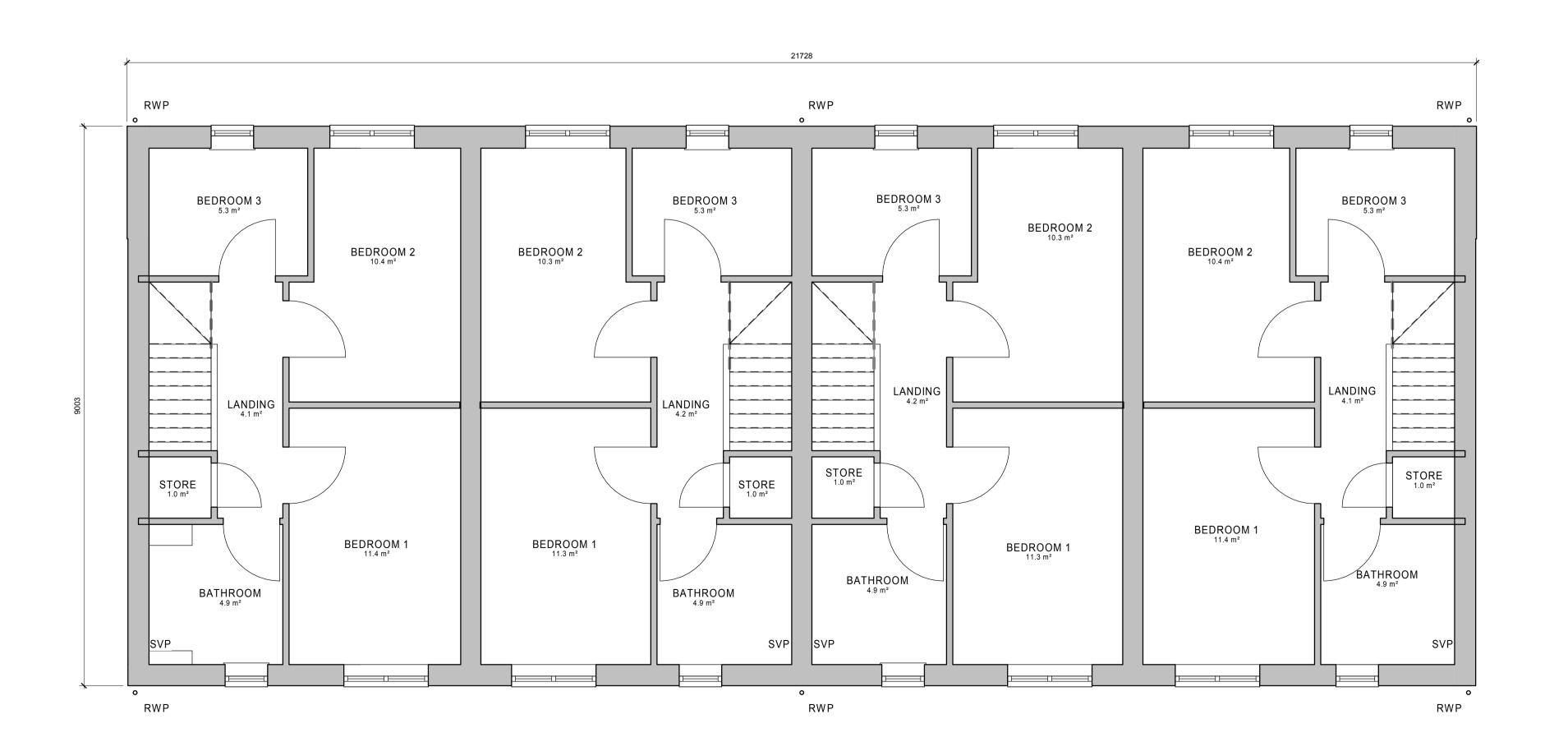
T +44 (0) 1282 878787 F +44 (0) 1282 878993

Registered office: Liberata UK Limited, 1st Floor, 100 Wood Street, London EC2V 7AN (Registered in England and Wales - No 1238274).





Proposed Ground Floor GA Plan
1:50



Proposed First Floor GA Plan
1:50

This drawing is copyright and owned by Liberata Ltd, and is for use on this site only unless contractually stated otherwise.

DO NOT SCALE this drawing (printed or electronic versions). Contractors must check all dimensions from site.

All other design team elements, where indicated, have been imported from the consultant's drawings and reference should be made to the individual consultant's drawings for exact setting out, size and type of component

drawings for exact setting out, size and type of component.

Discrepancies and / or ambiguities within this drawing, between it and information given elsewhere, must be reported immediately to the architect for clarification before

All works are to be carried out in accordance with the latest British Standards and Codes of Practice unless specifically directed otherwise in the specification.

Responsibility for the reproduction of this drawing in paper form, or if issued in electronic format, lies with the recipient to check that all information has been replicated in full and is correct when compared to the original paper or electronic image. Graphical representations of equipment on this drawing have been co-ordinated, but are approximations only. Please refer to the Specifications and / or Details for actual sizes and / or specific contractor construction information.

This original document is issued for the purpose indicated below and contains information of confidential nature. Further copies and circulation will be strictly in accordance with the confidentiality agreement under the contract. This original must be destroyed or returned to the contractor.

SAFETY, HEALTH AND ENVIRONMENTAL INFORMATION
Refer to the relevant Construction (Design and Management) documentation where

It is assumed that all works on this drawing will be carried out by a competent contractor, working where appropriate to an approved method statement.

Р	2	Planning issue no revisions	13.06.18
Р	1	Issued for contract	31.05.18
Р		Planning submission updates to match House type B2	16.05.18

Date

Rev Description / By / Chk'd / App'd

Purpose of Issue

Planning

....

Barnfield Homes

Project

Proposed Residential
Development At Rockliffe Road
Bacup

Drawing

House Type B4 Proposed GA Plans

Scale @ A1	Drawn	Checked	Approved
1:50	NM	NM	NSJ
Project No.		Date	

A1729 13.06.18

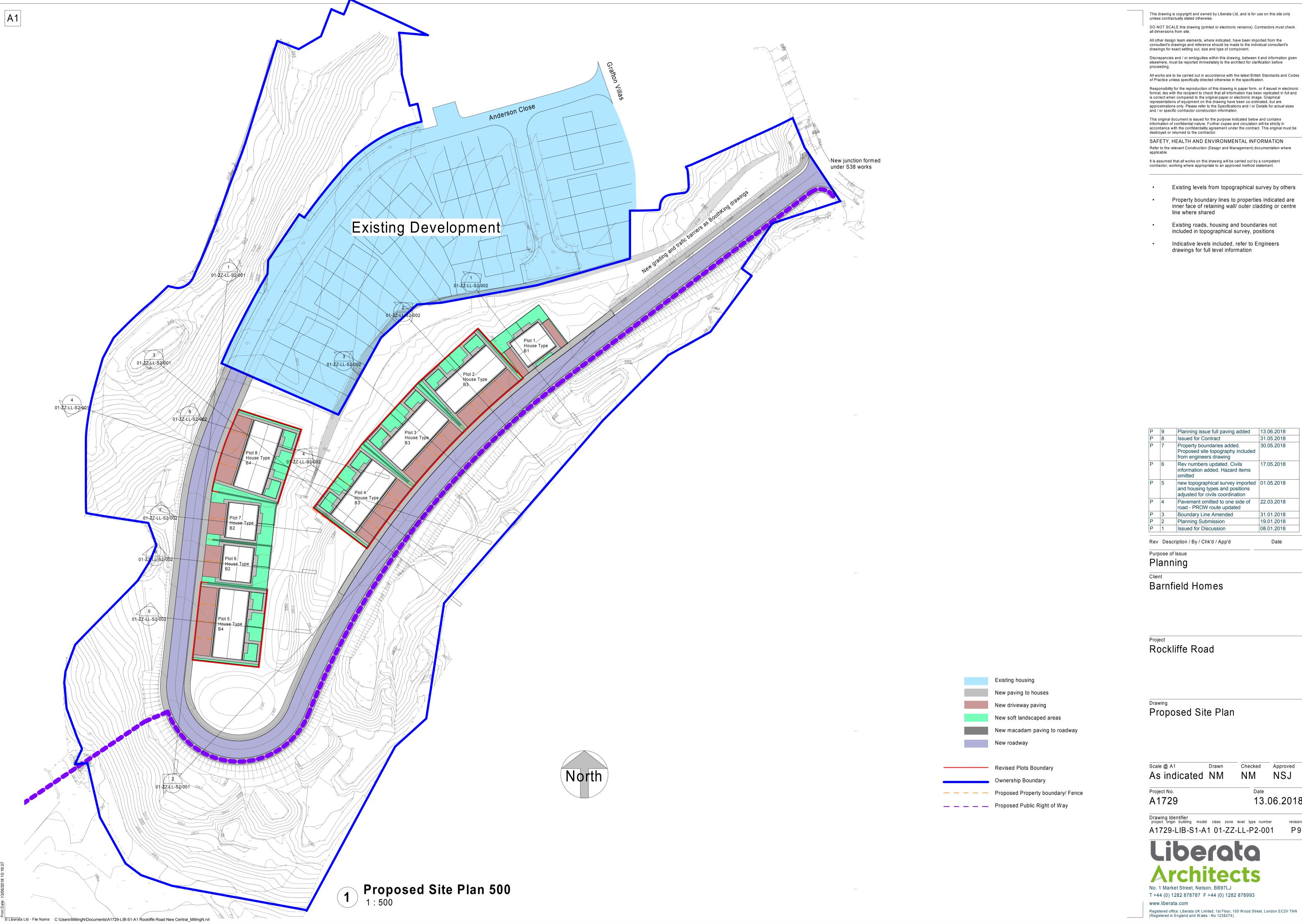
Drawing Identifier project origin building model class zone level type number revis



T +44 (0) 1282 878787 F +44 (0) 1282 878993 www.liberata.com

Registered office: Liberata UK Limited, 1st Floor, 100 Wood Street, London EC2V 7AN

运 | © Liberata Ltd - File Name: \\lib-pbc-fps-01\data-architect\$\PROJECT\2017\A17-29 Rockliffe Road\03 - Architect\Drawings\Live Drawings\Links\House Types\A1729-LIB-B4-A1 (Four Block).rvt



This drawing is copyright and owned by Liberata Ltd, and is for use on this site only unless contractually stated otherwise.

DO NOT SCALE this drawing (printed or electronic versions). Contractors must check all dimensions from site.

All other design team elements, where indicated, have been imported from the consultant's drawings and reference should be made to the individual consultant's drawings for exact setting out, size and type of component.

Discrepancies and / or ambiguities within this drawing, between it and information given elsewhere, must be reported immediately to the architect for clarification before

Responsibility for the reproduction of this drawing in paper form, or if issued in electronic format, lies with the recipient to check that all information has been replicated in full and is correct when compared to the original paper or electronic image. Graphical representations of equipment on this drawing have been co-ordinated, but are approximations only. Please refer to the Specifications and / or Details for actual sizes and / or specific contractor construction information.

This original document is issued for the purpose indicated below and contains information of confidential nature. Further copies and circulation will be strictly in accordance with the confidentiality agreement under the contract. This original must be destroyed or returned to the contractor.

SAFETY, HEALTH AND ENVIRONMENTAL INFORMATION Refer to the relevant Construction (Design and Management) documentation where

- Existing levels from topographical survey by others
- Property boundary lines to properties indicated are inner face of retaining wall/ outer cladding or centre
- Indicative levels included, refer to Engineers drawings for full level information

Р	8	Issued for Contract	31.05.2018
Р	7	Property boundaries added. Proposed site topography included from engineers drawing	30.05.2018
Р	6	Rev numbers updated. Civils information added. Hazard items omitted	17.05.2018
Р	5	new topographical survey imported and housing types and positions adjusted for civils coordination	01.05.2018
Р	4	Pavement omitted to one side of road - PROW route updated	22.03.2018
Р	3	Boundary Line Amended	31.01.2018
Р	2	Planning Submission	19.01.2018
Р	1	Issued for Discussion	08.01.2018

Date


Checked NM

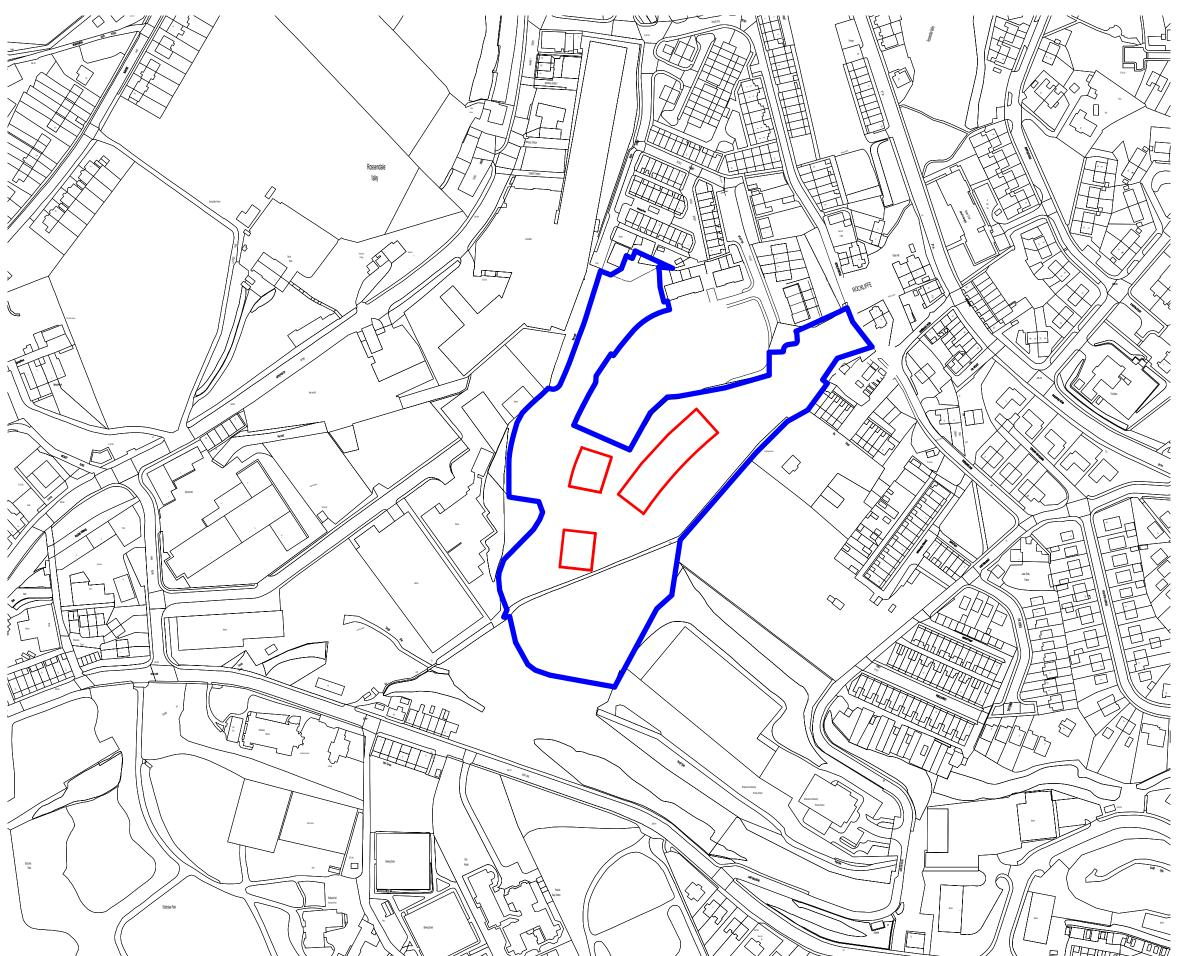
NSJ

13.06.2018

Liberata

T +44 (0) 1282 878787 F +44 (0) 1282 878993





This drawing is copyright and owned by Liberata Ltd, and is for use on this site only unless contractually stated otherwise.

DO NOT SCALE this drawing (printed or electronic versions). Contractors must check all dimensions from site.

All other design team elements, where indicated, have been imported from the consultant's drawings and reference should be made to the individual consultant's drawings for exact setting out, size and type of component.

Discrepancies and / or ambiguities within this drawing, between it and information given elsewhere, must be reported immediately to the architect for clarification before proceeding.

All works are to be carried out in accordance with the latest British Standards and Codes of Practice unless specifically directed otherwise in the specification.

Responsibility for the reproduction of this drawing in paper form, or if issued in electronic format, lies with the recipient to check that all information has been replicated in full and is correct when compared to the original paper or electronic image. Graphical representations of equipment on this drawing have been coordinated, but are approximations only. Please refer to the Specifications and / or Details for actual sizes and / or specific contractor construction information.

This original document is issued for the purpose indicated below and contains information of confidential nature. Further copies and circulation will be strictly in accordance with the confidentiality agreement under the contract. This original must —be destroyed or returned to the contractor.

SAFETY, HEALTH AND ENVIRONMENTAL INFORMATION

Refer to the relevant Construction (Design and Management) documentation where applicable

It is assumed that all works on this drawing will be carried out by a competent contractor, working where appropriate to an approved method statement.

Р	2	Planning issue no revision	13.06.2018
Р		Updates to revised layout for Planning	30.05.2018

Rev Description / By / Chk'd / App'd

Date

Purpose of Issue Planning

\_\_\_\_\_

Barnfield Homes

Droject

Rockliffe Road

Drawing

Scale @ A3

Location Plan

Drawn

Checked Approved

1:2500

NM

NM NSJ

P 2

Project No. A1729

Date 13.06.2018

Drawing Identifier

project origin building model class zone level type number

A1729-LIB-S1-A1 00-Z1-LL-P2-001

ato.

Liberata Architects

No. 1 Market Street, Nelson, BB97LJ

T +44 (0) 1282 878787 F +44 (0) 1282 878993

ww.liberata.com

Registered office: Liberata UK Limited, 1st Floor, 100 Wood Street, London EC2V 7AN (Registered in England and Wales - No 1238274).

© Liberata Ltd - File Name: C:\Users\MillingN\Documents\A1729-LIB-S1-A1 Rockliffe Road New Central\_MillingN.rvt